

Home Office

Work smarter, live better with functional, stylish and comfortable home office furniture from Hooker. Whatever your style, wherever you work - whether from a leased office complex or from your spare bedroom at home - you'll find office solutions here that will make your work more efficient so you'll have more time to spend with the people you care about, doing things you enjoy. Since your work environment directly impacts the quality of your work, surrounding yourself with beautiful and inspiring furnishings that help you be organized and productive is one of the best investments you can make, and one that you will appreciate every day. From our power ports to our charging stations to our task lighting, wire management and organizing drawers, our home office furniture is designed to make your work easier and smoother. From a simple writing desk to a modular office workstation or executive desk that embraces all the latest technology, our home office selection has the ideal choice for you.

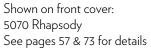






1nside

- 3 Computer Credenza, Hutch
- 4 48" to 60" Kneehole Desks
- 10 Decorative Laptop Desks & Hutches
- 12 Small Office Solutions
- 8 Modular Home Office
- 18 66" Executive Home Office
- 72" Executive Home Office
- 72 Bookcases
- 37 Computer Cabinet
- 88 Secretaries
- 90 Writing Desks
- 05 Drafting Table
- 06 Desk Chairs
- 112 Connection Centers
- 114 Index
- 116 About Us



Quality Cues

What to look for in finishes, drawers and wood furniture construction

Quality from start to finish

Of all the aspects of wood furniture, the finish most visibly reflects its character, quality and style. While the finish is one of the last things we do, it's the first thing you see. That's why at Hooker, we utilize a multiple-step finish process of up to 16 finish steps. This results in an unsurpassed clarity, depth and color richness and durability to our finishes. Through hand-craftsmanship such as rubbing and padding, our finishes "feel" as good as they look, with a smoothness that is delightful to the touch.

Drawer Constuction & Operation

- Full height, full depth and full width drawers
- All drawers have strong, time- tested English or French dovetail construction for years of problem free use
- · Plywood drawer bottoms are attached to plywood drawer sides for strength and durability

Features

drop-front drawer fronts



This functional keyboard also provides a perfect spot for your laptop computer and desk

writing slides



If the keyboard drawer is left in the upright position, you can use it as a storage drawer for office essentials.

organizing



Many of the top left and right drawers on our Computer Credenza and Executive Desks feature a drop in writing slide and organizing box for pencils, paper clips and more!

grommets



Executive desks feature decorative metal cord grommets on the ends to help you keep cords and cables organized.

charging stations



Many desks and hutches feature a charging station to give you a central location to charge cell phones, MP3 players and other small portable electronic devices.

lighting



Most hutches and computer cabinets feature a task light or other lighting to illuminate the work surface.

power port





Many of our Computer Credenzas feature a power port that is accessible from the desk top, center drawer, kneehole area and right door printer area

Many Desks and Credenzas feature drawers with a practical drop-in

writing insert, while others feature a pullout writing slide

lateral file and file drawers





Our file drawers take both letter or legal size files with 150 lb maximum capacity.



5068-10426 Computer Credenza Hutch

One center shelf; four utility drawers; one pencil tray $67 \frac{1}{4}W \times 25D \times 12 \frac{1}{2}H (171 \times 64 \times 32 \text{ cm})$

5068-10425 Computer Credenza

FC 620 power bar with two electrical outlets, phone jack, high speed data ports and USB upstream and downstream. Also offers one electrical outlet and matching data, phone and USB port on the bottom (see page 112 for details); center drawer with drop-front for keyboard use; two utility drawers with drop in writing insert, a removable pencil tray for use in either drawer and two removable dividers in each drawer; two utility drawers with two removable dividers; two locking file drawers with pendaflex letter/legal filing system; not finished on back Keyboard space: 23 9/16W x 18 1/2D x 3 3/4H (60 x 47 x 10 cm) Knee space: 25 1/2W x 25 1/8D x 24H (65 x 64 x 61 cm) 65 1/2W x 27 3/4D x 30 1/2H (166 x 70 x 77 cm)

Chair is no longer available.

Riley
Hardwood Solids, Cherry Veneer

Medium Physical Distressing

48" to 60" kneehole desks

If you enjoy the classic look of a traditional executive desk, but have smaller space requirements, these compact but exquisite 48" and 60" desks are an excellent choice. Many have leather or fancy veneer tops; all have drop-front center drawers and utility drawers.



5083-10302 Knee-hole Desk

Hardwood Solids, Walnut Veneer Center drawer with drop front for keyboard use; two drawers with one removable writing insert for use in either drawer; two utility drawers; two locking file drawers Keyboard space: 20 $1/8W \times 18D \times 21/8H (51 \times 46 \times 5 \text{ cm})$ Knee space: $22W \times 241/4H (56 \times 62 \text{ cm})$ $48W \times 26D \times 30H (122 \times 66 \times 76 \text{ cm})$

EC401-080 Executive Swivel Tilt Chair

25 1/2W x 31 1/2D x 40H to 42H (65 x 80 x 102 to 107 cm) See page 111 for details





Top View

Visitor's Side

Decorator Group

Hardwood Solids with Cherry Veneers



Leather Top Detail



Visitor's Side



Open View

Belle Grove

Hardwood Solids with Cherry, Satinwood, Walnut and Ash Burl Veneers; Rich Cherry Finish with Physical Distressing



Top View



Visitor's Side



299-10-301 Kneehole Desk with Bow Front

Leather top; seven drawers on steel ball bearing slides include two file drawers which take letter/legal files, drop-front center drawer, four utility drawers; finished back. Kneehole opening: $22W \times 223/8D \times 24H (56 \times 57 \times 61 \text{ cm})$ Keyboard opening dimensions: $22W \times 221/8D \times 31/2H (56 \times 56 \times 9 \text{ cm})$ 48 $1/8W \times 261/8D \times 301/4H (122 \times 66 \times 77 \text{ cm})$



060-10-460 Desk

Seven drawers on steel ball bearing slides include two file drawers on full extension slides that accommodate letter and legal files, four utility drawers and center drawer with dropfront for use with a keyboard; bookcase back with one adjustable shelf; levelers. Keyboard area: $22\ 3/4W \times 17\ 1/2D \times 2\ 3/4H (58 \times 44 \times 7\ cm)$ Knee space area: $24\ 1/4W \times 22\ 1/4D \times 24H (62 \times 57 \times 61\ cm)$ $60W \times 30D \times 30H (152 \times 76 \times 76\ cm)$



5082-10301 Knee-hole Desk

Hardwood Solids, Cherry Veneer, Leather

Center leather writing surface; center drawer with drop front for keyboard use; two drawers with one removable writing insert for use in either drawer; two utility drawers; two locking file drawers

Keyboard space: 22 1/8W x 18 1/4D x 2 5/16H (56 x 46 x 6 cm)

Knee space: 24W x 24 1/8H (61 x 61 cm) 54W x 26D x 30H (137 x 66 x 76 cm)





Visitor's Side

Top View

Brookhaven

Hardwood Solids with Cherry Veneers; Highly Distressed Medium Clear Cherry Finish



Visitor's Side



Open View

Left side tower compartment has FC625 Power Director Il power center (see page 113 for details), adjustable shelf; center drawer with drop-front; right side has two utility drawers and one file drawer with lock, drop-in writing surface; levelers. Finished back.

Keyboard area: $23W \times 15 \frac{1}{4}D \times 3 \frac{1}{8}H (58 \times 39 \times 8 \text{ cm})$ Knee space: 24 1/4W x 24H (62 x 61 cm) 60W x 28D x 30 1/2H (152 x 71 x 77 cm)



Tilt and swivel desk chair with pneumatic lift; leather seat and back; casters. 23 1/2W x 28 11/16D x 42H (60 x 73 x 107 cm)

Preston Ridge

Hardwood Solids with Cherry Veneers; Black Rub-Through Finish with Physical Distressing



Top View



Visitor's Side



864-10-460 60in. Desk

Seven drawers on steel ball bearing slides include two file drawers on full extension slides that accommodate letter and legal files, four utility drawers and center drawer with drop-front for use with a keyboard; bookcase back with one adjustable shelf; levelers. Keyboard area: 20 3/4W x 14 3/4D x 2 3/4H (53 x 37 x 7 cm) Knee space: $19 \frac{1}{2}W \times 18 \frac{1}{2}D \times 23 \frac{7}{8}H (50 \times 46 \times 61 \text{ cm})^{2}$ 60W x 30D x 30H (152 x 76 x 76 cm)

864-75-410 Double X **Back Side Chair** 22 3/4W x 24D x 40H (58 x 61 x 102 cm)



5084-10460 Knee-hole Desk

Hardwood Solids, Cherry Veneer, Leather Center leather writing surface; center drawer with drop front for keyboard use; two drawers with one removable writing insert for use in either drawer; two utility drawers; two locking file drawers Keyboard space:

22 1/8W x 18 1/8D x 2 3/8H (56 x 46 x 6 cm) Knee space: 24W x 24 1/8H (61 x 61 cm) 60W x 30D x 30H (152 x 76 x 76 cm)

EC373-089 Executive Tilt Chair

 $23W \times 31 \frac{1}{2}D \times 43H \text{ to } 45H (58 \times 80 \times 109 \text{ to } 114 \text{ cm})$ See page 109 for details









Top View

Visitor's Side

Grandover

Poplar Solids; Cherry, Walnut and Maple Veneers, Golden Madrone Burl, Robus Leather, Resin

5029-10460 Desk

Center leather writing surface; center drawer with dropfront for keyboard use; two top drawers with removable dividers, pencil tray in both top drawers, and writing insert for use on either side; two locking file drawers with Pendaflex letter/legal filing system; two drawers with removable dividers; bookcase back with one adjustable shelf Keyboard space: 21W x 12 7/16D x 2 3/4H (53 x 32 x 7 cm)
Knee space: 22 7/8W x 16D x 24 1/4H (58 x 41 x 62 cm) 60W x 30D x 30H (152 x 76 x 76 cm)





Top View

Drawer Side

hookerfurniture.com hookerfurniture.com

decorative laptop desks & hutches

Perfect for a kitchen, hallway, bedroom or family room, our decorative desks & hutches work hard in a compact space and look great doing it! With two double-hinged wraparound doors, the hutches are multi-purpose: with shelves added, the hutch can be used as a bookshelf; without the shelves, the hutch can store and display a flatscreen TV.





988-30-310 Desk Chair Fabric Seat; ships KD. 18 1/2W x 23 1/4D x 40 1/4H (47 x 59 x 102 cm)

988-10 Hardwood Solids & Veneers; Antique White Finish with Texture and Worn Edges; Painted Hardware

988-10-148 Desk

One file drawer; two utility drawers with partitions and drop-in sectioned tray in the top drawer; drop-front drawer for keyboard or lap top; FC620 power bar in desk top accessible from center drawer has two grounded electrical outlets phone jack, high speed data ports and USB upstream and downstream (see page 112 for details); finished back; levelers. Ships with KD legs. Keyboard drawer: $20W \times 15D \times 21/2H (51 \times 38 \times 6 \text{ cm})$ $51W \times 25D \times 30H (130 \times 64 \times 76 \text{ cm})$

988-10-248 Hutch

Top section: two double-hinged wraparound doors with two adjustable/removable shelves inside, thick back panel for mounting Plasma/LCD TV's. Bottom section: left side has two drawers and three compartments; task light in center; right side has two drawers and charging station with three electrical outlets and three compartments for phones, cameras, etc. Back panel for mounting TV: $47W \times 29H (119 \times 74 \text{ cm}) = 11.00 \times 100 \times 10$



779-10-248 Hutch

Top section: two double-hinged wraparound doors with two adjustable/removable shelves inside, thick back panel for mounting Plasma/LCD TV's. Bottom section: left side has two drawers and three compartments; task light in center; right side has two drawers and charging station with three electrical outlets and three compartments for phones, cameras, etc. Back panel area for mounting TV: $47W \times 29H (119 \times 74 \text{ cm})$ 53 $1/2W \times 14D \times 52H (136 \times 36 \times 132 \text{ cm})$

779-10-148 Desk

One file drawer; two utility drawers with partitions and drop-in sectioned tray in the top drawer; drop-front drawer for keyboards or lap tops; FC620 power bar in desk top accessible from center drawer has two grounded electrical outlets, phone jack, high speed data ports and USB upstream and downstream (see page 112 for details); finished back; levelers. Ships with KD legs. Keyboard drawer: $20W \times 15D \times 21/2H$ ($51 \times 38 \times 6$ cm) $51W \times 25D \times 30H$ ($130 \times 64 \times 76$ cm)

North Hampton

Hardwood Solids with Maple Veneers; Handpainted; Rich Finish on Tops and Door and Drawer Panels; Black Finish with Rub-Through







Charging station for phones, cameras, and I-pods



Desk top power bar with electrical outlets, phone jack, USB ports

small office solutions

Great things come in small packages. Our small office solutions offer office arrangements including smaller desks with a companion credenza-hutch, bookcases, file cabinets, writing desks, roll-top desks and compact modular work stations with mobile file cabinets.



5085-10458 Leg Desk

Hardwood Solids, Cherry Veneer Center drawer with drop front for keyboard use; two drawers with one removable writing insert for use in either drawer Keyboard space: $22W \times 18 \ 1/8D \times 2 \ 9/16H \ (56 \times 46 \times 7 \ cm)$ Knee space: $52 \ 7/8W \times 24 \ 1/8H \ (134 \times 61 \ cm)$ $60W \times 30D \times 30H \ (152 \times 76 \times 76 \ cm)$





Top View

Visitor's Side



Top View

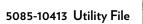


Visitor's Side

5085-10442 Leg Desk

Hardwood Solids, Cherry Veneer
Center drawer with drop front for keyboard use;
two utility drawers with one removable writing
insert for use in either drawer
Keyboard space: 18 1/4W x 15 1/2D x 2 1/2H (46 x 39 x 6 cm)
42W x 24D x 30H (107 x 61 x 76 cm)





Hardwood Solids, Cherry Veneer
One adjustable shelf; one pullout printer shelf;
two utility drawers with two removable dividers; one
locking file drawer with pendaflex letter/legal filing
system and an area for extra storage
Printer space: 21 3/8W x 18D x 4 1/2H (54 x 46 x 11 cm)
40W x 22D x 30 3/4H (102 x 56 x 78 cm)







5066-10443 Étagère (Two shown) Three fixed shelves 30W x 17D x 80H (76 x 43 x 203 cm)



hookerfurniture.com 15

5066-10458 Writing Desk

Center drawer with drop-front for keyboard use; two utility drawers with one drop in writing insert and one removable pencil tray for use in either drawer and two removable dividers in each drawer Keyboard space:

24W x 25 3/8D x 3 3/16H (61 x 64 x 8 cm) Knee space: 52W x 25 1/4H (132 x 64 cm) 60W x 30D x 30H (152 x 76 x 76 cm)

EC387-099 Executive Tilt Swivel Chair

See page 110 for more information



Visitor's Side



Top View

5066-10413 Utility File

One adjustable shelf; one pullout tray; two utility drawers with two removable dividers; one file drawer with pendaflex letter/legal filing system and an area for extra storage Pullout tray space for printer: 21 3/4W x 20 1/4D x 10 5/8H (55 x 51 x 27 cm) 40W x 22D x 30H (102 x 56 x 76 cm)



1030-11457 Writing Desk Complete 1030-76510 Upholstered Back Side Chair 60W x 30D x 30H (152 x 76 x 76 cm) 20W x 24D x 41H (51 x 61 x 104 cm)

Consists of: Consists or: 1030-11209 Writing Desk Base 60W x 30D x 29 1/2H (152 x 76 x 75 cm) 1030-11210 Glass Writing Desk Top 60W x 30D x 1/2H (152 x 76 x 1 cm)

16 hookerfurniture.com



Top View



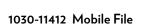
Working Side

Two sliding glass doors with fretwork; two adjustable shelves; one fixed shelf 48W x 18D x 66H (122 x 46 x 168 cm)

1030-52008 Chair Campania Benvento 32W x 38D x 33 1/2H (81 x 97 x 85 cm)

1030-52009 Ottoman

Campania Benvento 32W x 22D x 17 1/2H (81 x 56 x 44 cm)



One utility drawer with one removable divider; one file drawer with pendaflex letter/legal filing system 18W x 22D x 25 1/2H (46 x 56 x 65 cm)





1037-11307 Utility Desk Complete (Two Drawer Pedestals)

62W x 36D x 37H (157 x 91 x 94 cm)

Consists of:

1037-11303 Utility Desk Top

Center drawer with drop-front for keyboard use located on each side of desk Drawer space: 22 $5/8W \times 15D \times 33/8H (57 \times 38 \times 9 \text{ cm})$

Knee space: 26 3/16W x 29 3/4H (67 x 76 cm)

62W x 36D x 7 1/4H (157 x 91 x 18 cm)

1037-11305 Utility Drawer Pedestal (2)

Top drawer has drop in writing insert and two removable partitions; three drawers each has two removable partitions, one eight compartment utility tray and one six compartment utility tray; one locking file drawer with pendaflex letter/legal file system; three adjustable shelves $34W \times 17D \times 361/4H (86 \times 43 \times 92 \text{ cm})$

1037-31455 Adjustable Height Stool

Wood seat; height adjusts from 24 to 29 3/4H (61 to 76 cm) 18 3/4W x 18 3/4D x 29H (48 x 48 x 74 cm)

1037-11304 Utility Bookcase Pedestal

Six compartments with four removable vertical partitions; two drawers $34W \times 17D \times 36 \text{ 1/4H}$ (86 x 43 x 92 cm)



1037-11307 Utility Desk with Two Drawer Pedestals Visitor's Side



1037-31455 Adjustable Height Stool



1037-31222 Counter Height Chair

1037-11306 Utility Desk Complete (One Drawer & One Bookcase Pedestal)

62W x 36D x 37H (157 x 91 x 94 cm)

Consists of:

1037-11303 Utility Desk Top

Center drawer with drop-front for keyboard use located on each side of desk

Drawer space: 22 $5/8W \times 15D \times 33/8H (57 \times 38 \times 9 \text{ cm})$ Knee space: 26 $3/16W \times 293/4H (67 \times 76 \text{ cm})$

62W x 36D x 7 1/4H (157 x 91 x 18 cm)

1037-11304 Utility Bookcase Pedestal

Six compartments with four removable vertical partitions; two drawers

34W x 17D x 36 1/4H (86 x 43 x 92 cm)

1037-11305 Utility Drawer Pedestal

Top drawer has drop in writing insert and two removable partitions; three drawers each has two removable partitions, one eight compartment utility tray and one six compartment utility tray; one locking file drawer with pendaflex letter/legal file system; three adjustable shelves $34W \times 17D \times 36 \text{ 1/4H}$ (86 x 43 x 92 cm)

1037-31222 Counter Height Chair

Bonded leather seat Seat height: 24H (61 cm) 17 1/2W x 21 1/2D x 42 1/2H (44 x 55 x 108 cm)





Drawer Pedestal can be turned to either side

Also Available but not shown:

1037-11308 Utility Desk Complete (Two Bookcase Pedestals) 62W x 36D x 37H (157 x 91 x 94 cm)

W x 36D x 37H (157 x 91 x 94 cm) Consists of:

1037-11303 Utility Desk Top

Center drawer with drop-front for keyboard use located on each side of desk Drawer space: 22 5/8W x 15D x 3 3/8H (57 x 38 x 9 cm)

Knee space: 26 3/16W x 29 3/4H (67 x 76 cm) $62W \times 36D \times 7 1/4H (157 \times 91 \times 18 \text{ cm})$

1037-11304 Utility Bookcase Pedestal (2)

Six compartments with four removable vertical partitions; two drawers $34W \times 17D \times 361/4H (86 \times 43 \times 92 \text{ cm})$



1037-71201 Leg Desk

Center drawer with drop-front for keyboard use; one locking file drawer on left side with Pendaflex letter/legal filing system; two drawers on right side with removable dividers, top drawer has writing insert; finished back Keyboard space: $26W \times 15 7/8D \times 2 1/4H (66 \times 40 \times 6 cm)$ Knee space: $28W \times 29 5/16D \times 24 1/8H (71 \times 74 \times 61 cm)$ $64W \times 32D \times 30H (163 \times 81 \times 76 cm)$

1037-71202 Barrister Door Hutch

Three wood-framed glass barrister doors; finished top $64W \times 16D \times 44H (163 \times 41 \times 112 \text{ cm})$



Writing Desk Top View



1037-71210 Open Pier Hutch

(Four shown) Three adjustable shelves; finished top $16W \times 16D \times 44H (41 \times 41 \times 112 cm)$

1037-71207 Drawer Unit

(Four shown)
One locking file drawer with Pendaflex letter/
legal file system; two drawers
16W x 20D x 30H (41 x 51 x 76 cm)

Shown on facing page:
1037-71230 6 Piece Home Office Wall with
Barrister Door Hutch
96W x 32D x 74H (244 x 81 x 188 cm)
Consists Of:
1037-71201 Leg Desk
64W x 32D x 30H (163 x 81 x 76 cm)
1037-71202 Barrister Door Hutch
64W x 16D x 44H (163 x 41 x 112 cm)
1037-71207 Drawer Unit Left/Right (2)
16W x 20D x 30H (41 x 51 x 76 cm)
1037-71210 Open Pier Hutch Left/Right (2)
16W x 16D x 44H (41 x 41 x 112 cm)





South Park

Hardwood Solids and Maple Veneers

5078-10450 Corner Unit

(Two shown) Four adjustable shelves; one fixed shelf 14W x 14D x 84H (36 x 36 x 213 cm)

5078-10467 Computer Credenza Hutch

Two doors with one adjustable shelf behind each door; open center area with one adjustable shelf; one task light 66W x 14D x 54H (168 x 36 x 137 cm)

5078-10464 Computer Credenza

FC 620 power bar with two electrical outlets, phone jack, high speed data ports and USB upstream and downstream. Also offers one electrical outlet and matching data, phone and USB port on the bottom (see page 112 for details; center drawer with drop front for keyboard use; two drawers with one removable writing insert and pencil tray for use in either drawer and three slots with two removable dividers in each drawer; one utility drawer with three removable dividers; one locking file drawer with pendaflex letter/legal filing system; one door with one adjustable shelf and one printer pullout tray behind; one shelf in kneehole area Keyboard space: 25 1/4W x 18 13/16D x 2 1/2H (64 x 48 x 6 cm) Knee space: 27 3/16W x 23D x 24 5/16H (69 x 58 x 62 cm) Printer space: 15 3/4W x 20 1/2D x 7 11/16H (40 x 52 x 20 cm) (height to center positioned shelf) 18 3/16 (46 cm) (height to top of opening) 66W x 24D x 30H (168 x 61 x 76 cm)



Hardwood Solids, Cherry & Birch Veneers

659-10-416 Lateral File (bunching)

(Two shown)

Two utility drawers; one locking file drawer with Pendaflex letter/legal filing system 20W x 24D x 30 1/2H (51 x 61 x 77 cm) *Back is stained and intended to be used against a wall. Not intended to be used floating in a room.

659-10-365 Corner Desk

FC620 Power bar with surge protector (see page 112 for details) is accessible from the desk top, center keyboard drawer, and from underneath the unit; one pull out keyboard tray; two drawers with utility tray that can be used on either side; finished back 84 3/4W x 58 1/2D x 30 1/2H (215 x 149 x 77 cm)

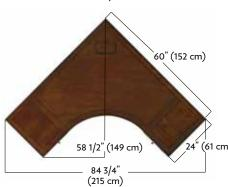
659-30-220 Tilt Swivel Chair

Hardwood Solids, Leather Bonded leather back and seat; tilt swivel; pneumatic gas lift 22 1/2W x 24 1/4D x 40H (57 x 62 x 102 cm)

See matching bookcases on page 84



Corner Desk Keyboard Drawer



Lateral File Open View






Hardware backplate can be turned to show a square or diamond.





Leg Credenza Keyboard Drawer



Leg Credenza File Drawer



Windward

Hardwood Solids and Cherry Veneers with Raffia Accents

1125-11458 Leg Desk

One center drawer with drop-front; two box drawers Keyboard space: 25 11/16W \times 16 1/4D \times 2 1/4H (65 \times 41 \times 6 cm) Knee space: 46 1/2W x 23 1/2H (118 x 60 cm) 60W x 30D x 30H (152 x 76 x 76 cm)



Visitor's Side

Drawer Side



Top View

1125-11148 Leg Credenza

One center drawer with drop-front; two box drawers with dividers; one file drawer Keyboard drawer: 23 13/16W x 13 1/2D x 2 7/16H (59 x 34 x 6 cm) Knee space: 25 7/8W x 24 1/4 H (66 x 62 cm) 60W x 24D x 30H (152 x 61 x 76 cm)

1125-11248 Leg Credenza Hutch

Two wood-framed doors with reversible raffia/wood panel and one adjustable shelf behind each; three open compartments; one can light with three-intensity touch switch; one task light $61W \times 14D \times 48H$ (155 x 36 x 122 cm)

1125-31220 Tilt Swivel Chair Pneumatic gas lift; raffia back; fabric seat 23 1/2W x 25 1/4D x 39 3/4H (60 x 64 x 101 cm)

24 hookerfurniture.com hookerfurniture.com 25



Triesta

Hardwood Solids with Maple Veneers; Black Rub-Through Finish with Natural Finish on Tops

239-10-248 Leg Credenza Hutch

Two wood-framed beveled glass doors with one adjustable shelf behind each; one adjustable wood-framed glass shelf in center section; one can light with three intensity touch switch; one task light. 62 1/2W x 14D x 50H (159 x 36 x 127 cm)

239-10-148 Leg Credenza

Center drawer with drop-front for keyboard use; locking file drawer on the left side; two box drawers with removable dividers on the right side; FC620 power bar with surge protector is accessible from the desk top, center keyboard drawer, and from underneath the unit (see page 112 for details). 60W x 24D x 30 1/2H (152 x 61 x 77 cm)

See matching bookcase on page 83





239-10-458 Writing Desk

Wood top; drop-front keyboard drawer; two utility drawers; levelers; finished back. Ships KD. Keyboard area: 25 1/2W x 22 1/2D x 3H (64 x 57 x 8 cm) Knee space: 53W x 24H (135 x 61 cm) 60W x 30D x 30 1/2H (152 x 76 x 77 cm)

239-30-310 Desk Chair (Shown left)

Fabric Seat

20 1/2W x 23D x 38H (52 x 58 x 97 cm)



Leg Credenza Top View



239-10-183 Two Drawer File Cabinet Two locking file drawers take letter/legal files; anti-tilt mechanism. 19 1/2W x 23 x 30 1/2H (50 x 58 x 77 cm)



239-30-220 Tilt Swivel Desk Chair Pneumatic gas lift; fabric seat; casters. 20 1/2W x 21 3/4D x 40 1/2H (52 x 55 x 103 cm)



Lorimer

Hardwood Solids, Hickory Veneer, Glass

5065-10470 Open Bookcase

Two adjustable shelves; one locking file drawer with pendaflex letter/legal filing system 24W x 16D x 60H (61 x 41 x 152 cm)

5065-10474 Wall Desk Hutch

One removable magnetic faux panel with access to a FC705 which has three electrical outlets (see page 113 for details); four removable partitions that can be used horizontally or vertically; one utility drawer; two open storage areas; one adjustable shelf; one fixed shelf; one cork board

60W x 12 1/4D x 29 1/2H (152 x 31 x 75 cm)

5065-10472 Wall Desk

FC620 power bar with two electrical outlets, phone jack, high speed data ports and USB upstream and downstream. Also offers one electrical outlet and matching data, phone and USB port on the bottom (see page 112 for details); center drawer with drop front for keyboard use; two drawers with one removable writing insert and pencil tray that can be used in either drawer and three slots with two removable dividers in each drawer; two utility drawers with three removable dividers; two locking file drawers with pendaflex letter/legal filing system Keyboard space: 26 1/8W x 14 1/2D x 2 7/8H (66 x 37 x 7 cm) Knee space: 28W x 24 1/2H (71 x 62 cm) 60W x 24D x 30 1/2H (152 x 61 x 77 cm)

5065-10477 Door Bookcase

Two doors with two adjustable shelves behind; one locking file drawer with pendaflex letter/legal filing system 36W x 16 1/2D x 60H (91 x 42 x 152 cm)

5065-10475 Barrister Bookcase

Three wood-framed beveled glass barrister doors; two fixed shelves 32W x 16 1/2D x 60H (81 x 42 x 152 cm)

See matching bookcases on page 75 and matching writing desk on page 95



5065-30220 Tilt Swivel Chair

Hardwood Solids, Fabric

Tilt swivel; pneumatic gas lift; casters; fabric seat and back 22 1/2W x 23 3/4D x 39 1/2H (57 x 60 x 100 cm)



Lorimer

Hardwood Solids, Hickory Veneer, Glass

5065-10475 Barrister Bookcase (Two shown)

Three wood-framed beveled glass barrister doors; two fixed shelves $32W \times 16 1/2D \times 60H (81 \times 42 \times 152 cm)$

5065-10474 Wall Desk Hutch

One removable magnetic faux panel with access to a FC-705 which has three electrical outlets (see page 113 for details); four removable partitions that can be used horizontally or vertically; one utility drawer; two open storage areas; one adjustable shelf; one fixed shelf; one cork board $60W \times 12 1/4D \times 29 1/2H (152 \times 31 \times 75 cm)$

5065-30220 Tilt Swivel Chair

Hardwood Solids, Fabric

Tilt swivel; pneumatic gas lift; casters; fabric seat and back $22 \frac{1}{2} \times 23 \frac{3}{4} \times 39 \frac{1}{2} + (57 \times 60 \times 100 \text{ cm})$

5065-10472 Wall Desk

FC 620 power bar with two electrical outlets, phone jack, high speed data ports and USB upstream and downstream. Also offers one electrical outlet and matching data, phone and USB port on the bottom; center drawer with drop front for keyboard use (see page 112 for details); two drawers with one removable writing insert and pencil tray that can be used in either drawer and three slots with two removable dividers in each drawer; two utility drawers with three removable dividers; two locking file drawers with pendaflex letter/legal filing system Keyboard space: $26\ 1/8W \times 14\ 1/2D \times 2\ 7/8H\ (66\times 37\times 7\ cm)$ Knee space: $28W \times 24\ 1/2H\ (71\times 62\ cm)$ $60W \times 24D \times 30\ 1/2H\ (152\times 61\times 77\ cm)$

See matching bookcases on page 75 and matching writing desk on page 95

5065-10475 Barrister Bookcase (Two shown)

Three wood-framed beveled glass barrister doors; two fixed shelves $32W \times 16 \frac{1}{2}D \times 60H (81 \times 42 \times 152 \text{ cm})$

5065-10474 Wall Desk Hutch

One removable magnetic faux panel with access to a FC-705 which has three electrical outlets (see page 113 for details); four removable partitions that can be used horizontally or vertically; one utility drawer; two open storage areas; one adjustable shelf; one fixed shelf; one cork board $60W \times 12 \frac{1}{4}D \times 29 \frac{1}{2}H (152 \times 31 \times 75 \text{ cm})$

5065-10472 Wall Desk

FC 620 power bar with two electrical outlets, phone jack, high speed data ports and USB upstream and downstream. Also offers one electrical outlet and matching data, phone and USB port on the bottom (see page 112 for details); center drawer with drop front for keyboard use; two drawers with one removable writing insert and pencil tray that can be used in either drawer and three slots with two removable dividers in each drawer; two utility drawers with three removable dividers; two locking file drawers with pendaflex letter/legal filing system Keyboard space: $26\ 1/8W \times 14\ 1/2D \times 2\ 7/8H\ (66\times37\times7\ cm)$ Knee space: $28W \times 24\ 1/2H\ (71\times62\ cm)$ $60W \times 24D \times 30\ 1/2H\ (152\times61\times70\ cm)$

5065-10458 Writing Desk

Center drawer with drop front for keyboard use; two drawers with one removable writing insert and pencil tray for use in either drawer and three slots with two removable dividers in each drawer Keyboard space: $22W \times 17 7/16D \times 27/8H (56 \times 44 \times 7 cm)$ Knee space: $47 1/4W \times 24 1/4H (120 \times open \times 62 cm)$ $60W \times 30D \times 30 1/2H (152 \times 76 \times 77 cm)$

5065-30220 Tilt Swivel Chair

Hardwood Solids, Fabric

Tilt swivel; pneumatic gas lift; casters; fabric seat and back $22 \frac{1}{2}W \times 23 \frac{3}{4}D \times 39 \frac{1}{2}H (57 \times 60 \times 100 \text{ cm})$

See matching bookcases on page 75 and writing desk front view on page 95

hookerfurniture.com som hookerfurniture.com



European Renaissance II

Hardwood Solids, Myrtle Burl, Clear Maple, Walnut & Cherry Veneers; Physical Distressing

374-10-450 Wall End Unit Left/Right

One adjustable wood-framed glass shelf; three adjustable shelves; one fixed shelf; one light controlled by a three-intensity touch switch 17W x 17D x 88H (43 x 43 x 224 cm)

374-10-419 Door Hutch

Two doors with one adjustable shelf behind each; one fixed shelf; one task light 32W x 17D x 57 1/2H (81 x 43 x 146 cm)

374-10-417 Open Hutch

One adjustable wood-framed glass shelf; two adjustable shelves; one light controlled by a three-intensity touch switch 32W x 17D x 57 1/2H (81 x 43 x 146 cm)

374-10-424 Peninsula Desk Complete 62 3/4W x 32D x 29 1/2H (159 x 81 x 75 cm)

374-10-241 Peninsula Desk Pedestal 11 1/4W x 11 1/4D x 24 H (29 x 29 x 61 cm) 374-10-242 Peninsula Desk Top

One center drawer with drop front for keyboard use and removable wrist pad located on each side of the desk; one side drawer with pencil tray, drop in writing insert and $24 \frac{9}{16}$ W x 12 5/16D x 2 7/16H (62 x 31 x 6 cm) slots for a removable divider located on each side of desk Keyboard space: 26W x 12 1/4D x 2 5/8H (66 x 31 x 7 cm) 27 1/4W (inside pilasters) x 21 1/8D x 24 1/4H Knee space: 42 1/4 (open) x 23 3/4H (107 x 60 cm) 62 3/4W x 32D x 6H (159 x 81 x 15 cm)

374-10-243 Open Base

One adjustable shelf; one pullout shelf Printer space without shelf: 27 1/4W x 20D x 16 5/16H (69 x 51 x 41 cm) 32W x 22D x 30H (81 x 56 x 76 cm)

374-10-436 Wall Desk

FC620 power bar with two electrical outlets, phone jack, high speed data ports and USB upstream and downstream. Also offers one electrical outlet and matching data, phone and USB port on the bottom (see page 112 for details); center drawer with drop-front for keyboard use Keyboard space:

Knee space:

(69 x 54 x 62 cm) 30 5/8 (inside end panels) (78 cm) 32W x 22D x 30 1/2H (81 x 56 x 77 cm)

374-30-220 Tilt Swivel Chair

Tilt swivel, pneumatic gas lift; casters, assembly required. 27W x 31D x 43H (69 x 79 x 109 cm)

each; one fixed shelf; one task light 32W x 17D x 57 1/2H (81 x 43 x 146 cm)

374-10-416 Lateral File

Two locking file drawers with pendaflex letter/legal filing system 32W x 22D x 30 1/2H (81 x 56 x 77 cm)

374-10-417 Open Hutch

One adjustable wood-framed glass shelf; two adjustable shelves; one light controlled by a three-intensity touch switch 32W x 17D x 57 1/2H (81 x 43 x 146 cm)

374-30-220 Tilt Swivel Chair

Tilt swivel, pneumatic gas lift; casters, assembly required. 27W x 31D x 43H (69 x 79 x 109 cm)



Lateral File Drawer Open

Consists of:

374-10-241 Peninsula Desk Pedestal 11 1/4W x 11 1/4D x 24 H (29 x 29 x 61 cm) 374-10-242 Peninsula Desk Top

One center drawer with drop front for keyboard use and removable wrist pad located on each side of the desk; one side drawer with pencil tray, drop in writing insert and slots for a removable divider located on each side of desk Keyboard space: 26W x 12 1/4D x 2 5/8H (66 x 31 x 7 cm) Knee space: 42 1/4 (open) x 23 3/4H (107 x 60 cm) 62 3/4W x 32D x 6H (159 x 81 x 15 cm)

374-10-243 Open Base

One adjustable shelf; one pullout shelf Printer space without shelf: 27 1/4W x 20D x 16 5/16H (69 x 51 x 41 cm) 32W x 22D x 30H (81 x 56 x 76 cm)



Computer Credenza Open View

door with one adjustable shelf behind; two drawers; three vertical slots with two removable dividers; one task light; one light controlled by a three-intensity touch switch 48W x 17D x 57 1/2H (122 x 43 x 146 cm)

374-10-434 Computer Credenza

FC620 power bar with two electrical outlets, phone jack, high speed data ports and USB upstream and downstream. Also offers one electrical outlet and matching data, phone and USB port on the bottom (see page 112 for details); center drawer with drop-front for keyboard use; one drawer with a removable pencil tray, drop in writing insert and two removable dividers; one drawer; one locking file drawer; one door with one adjustable shelf and pullout printer tray behind Keyboard space:

25 3/8W x 12 1/2D x 2 1/2H (64 x 32 x 6 cm) Printer space:

18W x 17 5/16D x 16 13/16H (46 x 44 x 43 cm) 48W x 22D x 30 1/2H (122 x 56 x 77 cm)

See matching bookcase on page 78

hookerfurniture.com hookerfurniture.com





374-10-444 File Drawer

374-10-436 Open Keyboard Drawer



See matching bookcase on page 78

European Renaissance II

Hardwood Solids, Myrtle Burl, Clear Maple, Walnut & Cherry Veneers; Physical Distressing

374-10-450 Wall End Unit Left/Right (Two shown) One adjustable wood-framed glass shelf; three adjustable shelves; one fixed shelf; one light controlled by a threeintensity touch switch 17W x 17D x 88H (43 x 43 x 224 cm)

374-10-444 Wall Storage Cabinet 22"

One adjustable wood-framed glass shelf; two adjustable shelves; two locking file drawers with pendaflex letter/ legal filing system; one light controlled by a threeintensity touch switch

22W x 17D x 88H (56 x 43 x 224 cm)

374-10-417 Open Hutch

One adjustable wood-framed glass shelf; two adjustable shelves; one light controlled by a three-intensity touch switch 32W x 17D x 57 1/2H (81 x 43 x 146 cm)

374-10-436 Wall Desk

FC 620 power bar with two electrical outlets, phone jack, high speed data ports and USB upstream and downstream. Also offers one electrical outlet and matching data, phone and USB port on the bottom (see page 112 for details); center drawer with drop-front for keyboard use Keyboard space:

24 9/16W x 12 5/16D x 2 7/16H (62 x 31 x 6 cm)

27 1/4W (inside pilasters) x 21 1/8D x 24 1/4H (69 x 54 x 62 cm) 30 5/8 (inside end panels) (78 cm) 32W x 22D x 30 1/2H (81 x 56 x 77 cm)

374-10-446 Door Bookcase 32"

One adjustable wood-framed glass shelf; two adjustable shelves; two doors with one adjustable shelf behind; one light controlled by a three-intensity touch switch 32W x 17D x 88H (81 x 43 x 224 cm)

374-10-449 Corner Wall Mount 16W x 16D x 88H (41 x 41 x 224 cm)

374-10-447 Glass Door Bookcase (Two shown) Two wood-framed beveled glass doors; one adjustable wood-framed glass shelf; two adjustable shelves; two doors with one adjustable shelf behind; one light controlled by a three-intensity touch switch 32W x 17D x 88H (81 x 43 x 224 cm)

374-55-582 Entertainment Console Hutch

Three open storage areas; moveable/mountable backpanel; three lights controlled by a three-intensity touch switch TV area: 57 1/4 (145 cm) (inside pilasters) x 11 3/16 (28 cm) (inside pilasters) x 36 (91 cm) (clear height) 60 5/8 (154 cm)(inside end panels) x 17 5/8 (45 cm) (to usable front of console) x 36 1/4 (92 cm) (max inside height) Accommodates most 55" and some 60" televisions. 62W x 17D x 57 1/2H (157 x 43 x 146 cm)

374-55-482 Entertainment Console 62"

Two outside doors with one adjustable shelf behind each; one wood-framed beveled glass door with two adjustable shelves behind; one three plug outlet 62W x 22D x 30 1/2H (157 x 56 x 77 cm)



258-70-450 Wall End Unit Left/Right (Two shown)

Three adjustable wood-framed glass shelves; one adjustable shelf; two stationary shelves; one light controlled by three intensity touch switch; levelers; stained top. $24 \frac{1}{4} \times 13D \times 87H$ (62 x 33 x 221 cm)

258-70-417 Open Hutch (Two shown)

Two adjustable wood-framed glass shelves; one stationary shelf; one light controlled by three intensity touch switch; stained top. $32W \times 16 \text{ 1/2D} \times 56H \text{ (81 x 42 x 142 cm)}$

258-70-416 Lateral File

Two locking file drawers with Pendaflex letter/legal file system on metal ball bearing slides, anti-tilt mechanism; levelers; finished top $32W \times 22D \times 31H$ (81 x 56 x 79 cm)

258-70-437 Wall Desk Hutch

Two wood-framed doors open to reveal one adjustable shelf behind each door; one stationary shelf; task light; stained top $40W \times 16 \frac{1}{2}D \times 56H (102 \times 42 \times 142 \text{ cm})$

258-70-436 Wall Desk

One drawer with drop-front for use with a keyboard; FC620 power bar in desk top with two grounded electrical outlets, phone jack, high speed data ports and USB upstream and downstream (see page 112 for details); assembly required; levelers Keyboard area: 31 $1/2W \times 15 7/8D \times 25/8H (80 \times 40 \times 7 cm) 40W \times 22D \times 31H (102 \times 56 \times 79 cm)$

258-30-310 Desk Chair

Fabric seat; assembly required $20.1/4W \times 23D \times 39.3/4H$ (51 x 58 x 101 cm)

258-70-424 Partner Desk

Overall Dimensions $60W \times 32D \times 31 \text{ 1/4H} \ (152 \times 81 \times 79 \text{ cm})$ Consists of:

258-70-242 Desk Top

One pass through drawer with dividers; one drawer with drop-front for use with keyboard on each side.

Keyboard area: $24 \frac{1}{16}$ W x $13 \frac{9}{16}$ D x $2 \frac{1}{4}$ H ($61 \times 33 \times 6$ cm) Overall: 60W x 32D x 6H ($152 \times 81 \times 15$ cm)

258-70-241 Pedestal

 $\ \, \text{Assembly Required}$

9 3/4W x 9 3/4D x 24 1/4H (25 x 25 x 62 cm)

258-70-243 Bookcase Base

One stationary shelf; one adjustable shelf; levelers; finished top. $32W \times 22D \times 31H$ (81 x 56 x 79 cm)





hookerfurniture.com

258-70-450 Wall End Unit Left/Right

(Two shown)

Three adjustable wood-framed glass shelves; one adjustable shelf; two stationary shelves; one light controlled by three intensity touch switch. Levelers. Stained top. 24 1/4W x 13D x 87H (62 x 33 x 221 cm)

258-70-444 22" Wall Storage Cabinet

Three adjustable wood-framed glass shelves; one stationary shelf; two locking file drawers on metal ball bearing guides with Pendaflex letter/legal file system; one light controlled by three intensity touch switch. Levelers. Stained top. 22W x 16 1/2D x 87H (56 x 42 x 221 cm)

258-70-436 Wall Desk

One drawer with drop-front for use with a keyboard; FC620 power bar in desk top with two grounded electrical outlets, phone jack, high speed data ports and USB upstream and downstream (see page 112 for details); assembly required. Levelers. Keyboard area: 31 1/2W x 15 7/8D x 2 5/8H (80 x 40 x 7 cm) 40W x 22D x 31H (102 x 56 x 79 cm)

258-70-437 Wall Desk Hutch

Two wood-framed doors open to reveal one adjustable shelf behind each door; one stationary shelf; task light; stained top 40W x 16 1/2D x 56H (102 x 42 x 142 cm)

258-30-310 Desk Chair

Fabric seat; assembly required. 20 1/4W x 23D x 39 3/4H (51 x 58 x 101 cm)

258-70-447 Wall Curio Cabinet

Two wood-framed glass doors in top section open to reveal three adjustable wood-framed glass shelves and one stationary shelf; two wood doors in bottom section open to reveal one adjustable shelf; one light controlled by three intensity touch switch. Levelers. Stained top. 32W x 16 1/2D x 87H (81 x 42 x 221 cm)

258-70-449 Corner Wall Mount 16W x 16D x 87H (41 x 41 x 221 cm)

258-70-446 32" Wall Storage Cabinet

(Two shown)

Three adjustable wood-framed glass shelves; two bottom doors with one adjustable shelf behind; one light controlled by three intensity touch switch. Levelers. Stained top. 32W x 16 1/2D x 87H (81 x 42 x 221 cm)

258-70-454 Entertainment Cabinet Base

Two drawers on metal ball bearing glides; two wood framed glass doors with wood option open to reveal two adjustable shelves behind each; three plug outlet; ventilation. Accommodates some 55" and most 50" TV's. Levelers. Finished top.

Can be used free standing. 54W x 23 3/4D x 31H (137 x 60 x 79 cm)

258-70-554 Entertainment Cabinet Hutch

Three open areas; three tube lights controlled by threeintensity touch switch; back panel in TV area can be moved forward for mounting a plasma TV, or moved back for use with DLP/LCD TV. Stained top

TV Opening between pilasters: 50W x 11D x 36H (127 x 28 x 91 cm)

TV opening between end panels: $52 \frac{1}{2}W \times 11D \times 36H$ (133 x 28 x 91 cm)

hookerfurniture.com

54W x 16 1/2D x 56H (137 x 42 x 142 cm)

See matching bookcase on page 79





Computer Desk Open View

281-10-411 Peninsula Desk Consists of:

281-10-211 Desk Top/End Panel

Two drawers on each side. Drop-front drawer area: $25W \times 11 \ 1/2D \times 2 \ 1/2H \ (64 \times 29 \times 6 \ cm)$ Knee space area: $23 \ 3/4H \ (60 \ cm)$ $59W \times 31D \times 29 \ 1/2H \ (150 \times 79 \times 75 \ cm)$ $281-10-212 \ Base$

One adjustable shelf; levelers.

32W x 23 1/4D x 30 3/4H (81 x 59 x 78 cm)

281-10-412 Mobile File

One file drawer with lock; one utility drawer; casters.

 $18W \times 23 \text{ 1/4D} \times 23 \text{ 3/4H} (46 \times 59 \times 60 \text{ cm})$

281-10-417 Open Hutch (Two shown) Two adjustable shelves; one stationary shelf

cut-out in back rail for wires. Stained top. Monitor area: 22 1/4H (57 cm) 32W x 14 1/4D x 48H (81 x 36 x 122 cm)

281-10-416 Lateral File

Two file drawers with locks on steel ball bearing slides; anti-tilt mechanism; levelers. $32W \times 23 \text{ 1/4D} \times 30 \text{ 1/4H} (81 \times 59 \times 77 \text{ cm})$

281-10-419 Door Hutch

Two wood-framed antique glass doors; two adjustable shelves; one stationary shelf; cutout in back rail for wires. Stained top. Monitor area: $22 \frac{1}{4}H (57 \text{ cm})$ 32W x 14 1/4D x 48H (81 x 36 x 122 cm)

281-10-410 Computer Desk

Drawer with drop-front keyboard/work surface; tower compartment; FC625 Power Director II (see page 113 for details; printer compartment with pullout shelf; adjustable shelf; levelers.

Keyboard area: $25W \times 157/8D \times 3H (64 \times 40 \times 8 \text{ cm})$ Tower compartment: $10W \times 18D \times 21H (25 \times 46 \times 53 \text{ cm})$ Printer compartment without shelf:

19W x 18D x 17 1/2H (48 x 46 x 44 cm)

32W x 23 3/8D x 30 1/4H (81 x 59 x 77 cm)

Printer pullout shelf: $18W \times 19D \times 16H (46 \times 48 \times 41 \text{ cm})$ Knee space: $24 \frac{1}{2}H (62 \text{ cm})$

281-10-422 Tall Bookcase

Four adjustable shelves; two stationary shelves; levelers. $32W \times 14 \frac{1}{4}D \times 78 \frac{1}{4}H (81 \times 36 \times 199 \text{ cm})$

281-30-275 Tilt Swivel Chair

Tilt and swivel desk chair with pneumatic gas lift; buffalo split leather seat; casters. $23 \frac{1}{2}W \times 25 \frac{1}{4}D \times 37 \frac{1}{4}H$ to 40H (60 x 64 x 95 to 102 cm)

281-10-451 Left Bookcase

Four adjustable shelves, one stationary shelf; one door; levelers.

23 1/2W x 14 1/4D x 78 1/4H (60 x 36 x 199 cm)

281-10-417 Open Hutch

Two adjustable shelves; one stationary shelf; cut-out in back rail for wires. Stained top. Monitor area: $22 \frac{1}{4} \text{ (57 cm)}$ 32W x 14 $\frac{1}{4} \text{ D}$ x 48H (81 x 36 x 122 cm)

281-10-416 Lateral File

Two file drawers with locks on steel ball bearing slides; anti-tilt mechanism; levelers. $32W \times 23 \text{ 1/4D} \times 30 \text{ 1/4H} (81 \times 59 \times 77 \text{ cm})$

281-10-435 Computer Desk Hutch

Two adjustable shelves; task light; cut-out in back rail for wires. Stained top. $48W \times 141/4D \times 48H (122 \times 36 \times 122 \text{ cm})$

281-30-275 Tilt Swivel Chair

Tilt and swivel desk chair with pneumatic gas lift; buffalo split leather seat; casters. $23\ 1/2W \times 25\ 1/4D \times 37\ 1/4H$ to 40H ($60 \times 64 \times 95$ to $102\ cm$)

281-10-434 Computer Desk

Drawer with drop-front keyboard/work surface; tower compartment with adjustable shelf; FC625 Power Director II (see page 113 for details); one utility drawer; one locking file drawer; printer compartment with pullout shelf; adjustable shelf; levelers. Keyboard area: 31W x 15 7/8D x 3H (79 x 40 x 8 cm)

Tower compartment: 9 1/2W x 20D x 24 1/2H (24 x 51 x 62 cm)

Printer compartment: 19W x 18D x 17 1/2H (48 x 46 x 44 cm) (without shelf) Knee space: 24H (61 cm)

48W x 23 1/4D x 30 1/4H (122 x 59 x 77 cm)

281-10-452 Right Bookcase

Four adjustable shelves; one stationary shelf; one door; levelers. $23 \, 1/2 \text{W} \times 14 \, 1/4 \text{D} \times 78 \, 1/4 \text{H} \, (60 \times 36 \times 199 \, \text{cm})$

See matching bookcase on page 83 See matching writing desk on page 98



Computer Desk Open View



1037-11458 Leg Desk

Center drawer with drop-front for keyboard use; two utility drawers with a drop in writing insert for use in either drawer and two removable dividers in each drawer Keyboard space: 26W x 16D x 2 1/4H (66 x 41 x 6 cm) Knee space: 53 5/8W x 24H (136 x 61 cm) 60W x 24D x 30H (152 x 61 x 76 cm)

1037-11412 Mobile File

One utility drawer; one locking file drawer with pendaflex letter/legal filing system 16 1/2W x 21 1/2D x 23 3/4H (42 x 55 x 60 cm)

1037-11484 Corner Unit

24W x 24D x 30H (61 x 61 x 76 cm)

1037-11367 Smart Hutch

One faux magnetic panel with FC705 power strip that has three electrical outlets (see page 113 for details); one removable shelf in center section; one utility drawer 57 3/4W x 12D x 8 1/2H (147 x 30 x 22 cm)

1037-31220 Tilt Swivel Chair

Tilt swivel; pneumatic gas lift; casters; bonded leather seat 24 3/4W x 24 1/4D x 43 3/4H (63 x 62 x 111 cm)

1037-11364 Computer Credenza

FC 620 power bar with two electrical outlets, phone jack, high speed data ports and USB upstream and downstream. Also offers one electrical outlet and matching data, phone and USB port on the bottom (see page 112 for details); center drawer with drop-front for keyboard use; two utility drawers with a pencil tray and drop in writing insert for use in either drawer, both drawers have two removable dividers; two open areas; two locking file drawers with pendaflex letter/legal filing system; one adjustable shelf; one pullout printer tray Keyboard space: 22W x 14D x 2 13/16H (56 x 36 x 7 cm) Printer space without shelf: 23W x 19 3/8D x 16 15/16H (58 x 49 x 43 cm) 60W x 24D x 30H (152 x 61 x 76 cm)

See matching bookcase on page 77



Smart Hutch Charging Station



Abbott Place Hardwood Solids with Cherry Veneers



636-10-466 Lateral File (Shown above) **637-10-466 Lateral File**

Two locking file drawers with Pendaflex letter/ legal file system on steel ball bearing slides, anti-tilt mechanism, finished top; levelers $32W \times 24D \times 30 \text{ 1/2H}$ (81 x 61 x 77 cm)





636-10 Clear, Natural Cherry Finish



637-10 Rich, Warm Cherry Finish



636-10-458 Leg Desk 637-10-458 Leg Desk Three drawers on steel ba

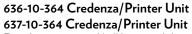
Three drawers on steel ball bearing guides, includes two utility drawers with a writing insert, one center drawer with drop-front for use with a keyboard.

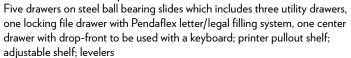
52W x 24D x 30 1/2H (132 x 61 x 77 cm)

636-10-484 Corner Unit 637-10-484 Corner Unit

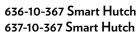
Levelers

24W x 24D x 30 1/2H (61 x 61 x 77 cm)





Keyboard space: 21 3/4W x 13 1/2D x 2 13/16H (55 x 34 x 7 cm) Printer space: 19 11/16W x 17 7/8D x 16 13/16H (50 x 45 x 43 cm) 48W x 24D x 30 3/4H (122 x 61 x 78 cm)



Two utility drawers on steel ball bearing slides, charging station with FC707 power bar (see page 113 for details); letter storage with removable partitions $48W \times 14D \times 143/4H$ (122 x 36 x 37 cm)



636-10-458 Leg Desk Top View



637-10-458 Leg Desk Top View



636-30-220 Desk Chair 24W x 28D x 42 1/4H (61 x 71 x 107 cm)



637-30-220 Desk Chair 24W x 28D x 42 1/4H (61 x 71 x 107 cm)



Smart Hutch Charging Station



388-10-458 Executive Leg Desk

Leather top; drawer with drop-front for use with keyboard; two utility drawers, one with a writing insert. Ships KD. Keyboard area: 25 1/4W x 17 3/4D x 3H (64 x 45 x 8 cm)

Knee space area: 25H (64 cm) 60W x 26D x 30 1/2H (152 x 66 x 77 cm)

388-10-412 Mobile File

One locking file drawer on steel ball bearing slides with Pendaflex letter/legal file system; one utility drawer; casters. 18W x 22 3/4D x 24H (46 x 58 x 61 cm)

388-10-484 Corner unit

One shelf for tower CPU or storage. Ships KD. Tower area: 22 1/2H (57 cm) 26W x 22D x 30 1/2H (66 x 56 x 77 cm)

388-10-364 Open Credenza

Top center drawer with drop-front for keyboard; three adjustable shelves; two file drawers with Pendaflex letter/legal file system; printer pullout; FC625 Power Director II power center (see page 113 for details); levelers.

Keyboard area: $17 \frac{3}{8}W \times 15 \frac{1}{2}D \times 3H (44 \times 39 \times 8 \text{ cm})$ Printer area: 18 7/8W x 18 3/4D x 13 3/4H (48 x 48 x 35 cm)

Knee space: 25H (64 cm)

60W x 22D x 30 1/2H (152 x 56 x 77 cm)

388-10-367 Smart Hutch

Two utility drawers, one with tray insert; lift-lid provides access to charging station with four electrical outlets; four removable partitions. 55 1/2W x 12D x 13 3/4H (141 x 30 x 35 cm)

Matching Bookases available on page 84



Open Credenza Drop-front Drawer



Smart Hutch Charging Station



Open Credenza Open View

388-30-221 Desk Chair

Tilt and swivel desk chair with pneumatic gas lift; casters. 23W x 23 3/4D x 41H (58 x 60 x 104 cm)

9003-10364 Computer Credenza

Center drawer with drop-front for keyboard use; one adjustable shelf; one pullout printer tray; two utility drawers; one locking file drawer with Pendaflex letter/legal filing system; FC620 power bar with surge protector is accessible from the desk top, center keyboard drawer, and from underneath the unit (see page 112 for details) Keyboard space: $20 \frac{1}{8}W \times 12 \frac{1}{2}D \times 2 \frac{3}{4}H (51 \times 32 \times 7 \text{ cm})$ Printer tray space: 21 3/4W x 20D x 15H (55 x 51 x 38 cm) Knee space: 22W x 23 3/4H (56 x 60 cm) 48W x 24D x 30H (122 x 61 x 76 cm)

9003-10367 Smart Hutch

One glass shelf; one drawer with removable organizer; one magnetic faux panel with access to FC707 power bar with three electrical outlets and one live USB port (see page 113 for details) 48W x 12D x 8H (122 x 30 x 20 cm)

9003-10458 Leg Desk

Center drawer with drop-front for keyboard use; two utility drawers with one writing slide for use on either side Keyboard space: $20 \frac{1}{8}W \times 17 \frac{1}{2}D \times 2 \frac{3}{4}H (51 \times 44 \times 7 \text{ cm})$ Knee space: $47 \frac{1}{8}W \times 25H (120 \times 64 \text{ cm})$ 54W x 24D x 30H (137 x 61 x 76 cm)

9003-10484 Corner Unit

24W x 24D x 30H (61 x 61 x 76 cm)

9003-30221 Tilt Swivel Chair

Tilt swivel; pneumatic gas lift; casters; bonded leather seat and back 22 1/2W x 25 1/4D x 40H (57 x 64 x 102 cm)

Felton

Poplar Solids, Walnut Veneers See matching bookcase on page 77



Top View



Charging Station



Power Bar in Desk Top

66" executive home office Design, function, work space and organization are uppermost considerations in our collection of 66" executive home offices. With companion chairs and executive chairs, these furnishings have all the perks of an executive office while meeting smaller space requirements. hookerfurniture.com

Felton

Hardwood Solids, Walnut Veneer

9003-10467 Computer Credenza Hutch

One adjustable wood-framed glass shelf; one open storage area; two doors with one adjustable shelf behind each; one task light; one light controlled by a three-intensity touch switch $65W \times 16D \times 49 \text{ 1/2H (165 \times 41 \times 126 \text{ cm})}$

9003-10464 Computer Credenza

FC 620 power bar with two electrical outlets, phone jack, high speed data ports and USB upstream and downstream. Also offers one electrical outlet and matching data, phone and USB port on the bottom (see page 112 for details); center drawer has drop-front for keyboard use; three utility drawers, top two drawers have one drop in writing insert and a removable pencil tray for use in either drawer, all three drawers have two removable dividers; one locking file drawer with pendaflex letter/legal filing system; one door with one adjustable shelf and a pullout printer tray behind Keyboard space: 22 3/16W x 13 3/8D x 2 1/4H (56 x 37 x 6 cm)

Knee space: 25 1/4W x 20 1/2D x 25 1/2H (64 x 52 x 65 cm)

66W x 24D x 30 1/2H (168 x 61 x 77 cm)

9003-30221 Tilt Swivel Chair

Tilt swivel; pneumatic gas lift; casters; bonded leather seat and back 22 $1/2W \times 25 1/4D \times 40H (57 \times 64 \times 102 cm)$

See matching bookcase on page 77



Top View



Drawer Side

9003-10563 Executive Desk

Center drawer with drop-front for keyboard use; four utility drawers, top two side drawers have drop in writing insert and removable pencil tray that can be used in either drawer and two removable dividers in each drawer; two locking file drawers with pendaflex letter/legal filing system Keyboard space: 22 $1/4W \times 14D \times 2 \cdot 1/4H (57 \times 36 \times 6 \text{ cm})$ Knee space: 25W x 26 $3/4D \times 25 \cdot 1/2H (64 \times 68 \times 65 \text{ cm}) 66W \times 32D \times 30 \cdot 1/2H (168 \times 81 \times 77 \text{ cm})$

9003-10466 Lateral File

Two locking file drawers with pendaflex letter/legal filing system $32W \times 22D \times 31 \text{ 1/2H (81 \times 56 \times 80 cm)}$







File Drawer



Drop-front Keyboard Drawer, Removable Pencil Tray, Pullout Printer Shelf



Abbott Place

Hardwood Solids with Cherry Veneers

637-10-462 Executive Desk

Center drawer with drop-front for keyboard; two pullout writing slides; one locking file drawer on left side takes letter/legal files; two utility drawers on the right side; top side drawers have removable pencil trays Keyboard area: 23 $1/8W \times 17 5/8D \times 25/8H (59 \times 45 \times 7 cm)$ Knee space: 25 $5/8W \times 24 1/8H (65 \times 61 cm)$ $66W \times 34D \times 30 1/2H (168 \times 86 \times 77 cm)$



Top View



Drawer Side




637-30-220 Desk Chair 24W x 28D x 42 1/4H (61 x 71 x 107 cm)

637-10-467 Computer Credenza Hutch

Two wood-framed beveled glass doors with one adjustable wood-framed glass shelf behind each; one adjustable wood-framed glass shelf in center section; three can lights controlled by three-intensity touch switch; one task light. $69\ 1/4W \times 16\ 1/4D \times 50H \ (176\times 41\times 127\ cm)$

637-10-464 Computer Credenza

Center drawer has drop-front for keyboard; one locking file drawer takes letter/legal files; top side drawers have one removable pencil tray and writing insert that can be used on left or right side; one utility drawer with removable dividers; right side door has a pullout printer shelf and one adjustable shelf; FC620 power bar with surge protector is accessible from the desk top, center keyboard drawer, and from underneath the unit (see page 112 for details) Keyboard drawer: $24W \times 115/8D \times 25/8H$ ($61 \times 26 \times 7$ cm) Knee space: $26W \times 241/8H$ (66×61 cm) Printer space: $153/4W \times 171/8D \times 151/2H$ ($168 \times 61 \times 77$ cm) $66W \times 24D \times 301/2H$ ($168 \times 61 \times 77$ cm)







FC620 Power Bar in Credenza Top



Computer Credenza Open View



Drawer Side

258-10-563 Executive Desk

Center leather writing surface; center drawer with drop-front for keyboard use; two box drawers with dividers and removable pencil tray; two locking utility drawers with dividers; two locking file drawers take letter/legal files; two pullout writing slides; disassembles for delivery. Keyboard drawer: 27 1/8W x 21 1/8D x 2 1/8H (69 x 54 x 5 cm) Knee space: 29W x 25 1/4 H (74 x 64 cm) 66W x 36D x 31H (168 x 91 x 79 cm)

For matching bookcase see page 79



Top View



File Drawer



258-10-467 Computer Credenza Hutch

Removable charging station with FC707 power bar with powered USB port (see page 113 for details); one adjustable wood-framed glass shelf in center section; one can light controlled by three-intensity touch switch; one task light; two doors with one adjustable shelf behind each and one stationary shelf behind left door only; please note due to canted corners this does not bunch with the 258-70 wall items. 66W x 16 1/2D x 56H (168 x 42 x 142 cm)

258-10-464 Computer Credenza

FC620 power bar with surge protector is accessible from the desk top, center keyboard drawer, and from underneath the unit (see page 112 for details); center drawer with drop-front for keyboard use; two pullout writing slides; two side utility drawers with removable dividers; one box drawer with dividers on left side; locking file drawer on left side takes letter/legal files; one center adjustable shelf; right side door has one pullout printer shelf and one adjustable shelf Keyboard Drawer: 24W x 11 1/8D x 1 3/4H (61 x 28 x 4 cm) Knee space: 25 7/8W x 26 1/4H (66 x 67 cm) Printer dimensioins: 16W x 15D x 20 1/4H (41 x 38 x 51 cm) 66W x 22D x 31H (168 x 56 x 79 cm)



EC325 Tilt Swivel Chair

Knee-tilt and swivel, pneumatic gas lift, casters. Leather color: James River Manchester Wood finish color: Old World 26 1/2W x 31 1/2D x 42H (67 x 80 x 107 cm)

72" executive home office Our Sheridan, Rhapsody, Grandover, Brookhaven, Telluride, Beladora, European Renaissance, North Hampton and Preston Ridge executive home offices are our top-of-the line assortments for the ultimate executive home or professional office. Their design will inspire your best work, and their function will make your work easier. Sheridan Mahogany Solids & Veneers

5038-10563 Executive Desk

Top has three leather inserts; center drawer with drop front for keyboard use; two drawers with one removable writing insert and pencil tray that can be used in either drawer and three slots with two removable dividers in each drawer; two utility drawers with three slots and two removable dividers; two locking file drawers with pendaflex letter/legal filing system

Keyboard space: 26 1/8W x 16D x 3 1/8H (66 x 41 x 8 cm) Knee space: 28 x 24 (71 x 61 cm)

72W x 37D x 30 1/2H (183 x 94 x 77 cm)





Drawer Side

5038-10467 Computer Credenza Hutch

Two doors with one adjustable shelf behind each door; one adjustable wood-framed glass shelf; one light controlled by a three-intensity touch switch; one task light 73W x 16D x 52H (185 x 41 x 132 cm)

5038-10464 Computer Credenza

FC620 power bar with two electrical outlets, phone jack, high speed data ports and USB upstream and downstream. Also offers one electrical outlet and matching data, phone and USB port on the bottom (see page 112 for details). Center drawer with drop front for keyboard use; two drawers with one removable writing insert and pencil tray that can be used in either drawer and three slots with two removable dividers in each drawer; one utility drawer with three slots and two removable dividers; one locking file drawer with pendaflex letter/legal filing system; one door with one adjustable shelf and a pullout printer tray behind; one shelf in kneehole area Keyboard space: 26 1/8 x 13 7/8 x 3 (66 x 35 x 8 cm) Knee space: 28 x 24 (71 x 61 cm) Printer space: 18 5/8W x 20 3/16D x 16 5/16H (47 x 51 x 41 cm) 71W x 24D x 30 1/2H (180 x 61 x 77 cm)

Top View



Drawer Side



Visitor's Side

5038-10460 Writing Desk

Center leather writing surface; center drawer with drop front for keyboard use; one locking file drawer with pendaflex letter/legal filing system; one drawer with removable writing insert, pencil tray and two removable dividers; one utility drawer Keyboard space: 24 1/8W x 16D x 2 7/8H (61 x 41 x 7 cm)

Knee space: 26 x 24 (66 x 61 cm) 60W x 28D x 30 1/2H (152 x 71 x 77 cm)



For matching bookcase see page 74



5038-30220 Tilt Swivel Chair

Tilt swivel; pneumatic gas lift; casters; leather seat and back 25 1/2W x 31D x 46 3/4H (65 x 79 x 119 cm) 34W x 22D x 30 1/2H (86 x 56 x 77 cm)



5038-10466 Lateral File Two locking file drawers with pendaflex letter/legal filing system



5070-10563 Executive Desk

Center leather writing surface; center drawer with drop front for keyboard use; two drawers with one removable writing insert and pencil tray for use in either drawer and three slots with two removable dividers in each drawer; two utility drawers with three slots and two removable dividers; two locking file drawers with pendaflex letter/legal filing system Keyboard space: 25 $5/8W \times 20 \ 1/2D \times 23/4H \ (65 \times 52 \times 7 \ cm)$ Knee space: 27 $1/2W \times 31 \ 1/2D \times 24 \ 1/4H \ (70 \times 80 \times 62 \ cm)$ 74W $\times 40D \times 31H \ (188 \times 102 \times 79 \ cm)$





Top View

Drawer Side

5070-10467 Computer Credenza Hutch

Left side facing door with FC707 power bar that has three electrical outlets and one live USB port (see page 113 for details), one adjustable shelf and one fixed shelf; right side facing door with two adjustable shelves behind; one adjustable wood-framed glass shelf; one task light; one light controlled by a three-intensity touch switch

77 3/4W x 18 3/4D x 59 3/4H (197 x 48 x 152 cm)

5070-10464 Computer Credenza

FC620 power bar with two electrical outlets, phone jack, high speed data ports and USB upstream and downstream. Also offers one electrical outlet and matching data, phone and USB port on the bottom (see page 112 for details). Center drawer with drop front for keyboard use; two drawers with one removable writing insert and pencil tray for use in either drawer and three slots with two removable dividers in each drawer; one utility drawer with two removable dividers; one locking file drawer with pendaflex letter/legal filing system; one door with one adjustable shelf and one printer pullout tray behind Keyboard space: 25 9/16W x 10 5/16D x 2 3/4H (65 x 26 x 7 cm) Knee space:

25 9/16W x 10 5/16D x 2 3/4H (65 x 26 x 7 cm)

Knee space:
27 3/4W x 19 1/8D x 24H (70 x 49 x 61 cm)

Printer space:
17 7/8W x 18D (45 x 46 cm),
height to shelf in center position: 7 3/4H (20 cm),
height to top of opening: 16H (41 cm)

height to top of opening: 16H (41 cm) 75W x 25D x 30 1/4H (191 x 64 x 77 cm)



For matching bookcases see pages 72 & 73



Top View



Drawer Side

5070-10459 Writing Desk © 2012 Hooker Furniture Corp., Patent Pending Center drawer with drop front for keyboard use; two drawers with one removable writing insert and pencil tray for use in either drawer and three slots with two removable dividers in each drawer Keyboard space: 29 $5/8W \times 18 \ 1/2D \times 1 \ 7/8H \ (75 \times 47 \times 5 \ cm)$ Knee space: $43W \times 25 \ 1/8H \ (109 \times 64 \ cm)$ $66W \times 34D \times 31H \ (168 \times 86 \times 79 \ cm)$



5070-30220 Tilt Swivel Chair Tilt swivel; pneumatic gas lift; casters;

Tilt swivel; pneumatic gas lift; cas leather seat and fabric back $26\ 3/4W \times 26\ 3/4D \times 46H$ $(68 \times 68 \times 117\ cm)$



5070-10466 Lateral File
Two locking file drawers with
pendaflex letter/legal filing system
39 1/2W x 22 1/2D x 30 3/4H
(100 x 57 x 78 cm)

hookerfurniture.com hookerfurniture.com



5029-10563 Executive Desk

Leather writing surface; center drawer with drop-front for keyboard use; two utility drawers with one drop in writing insert and one removable pencil tray for use in either drawer, both drawers have two removable dividers; two utility drawers with three removable dividers; two locking file drawers with pendaflex letter/legal filing system Keyboard space: 25 $5/8W \times 22D \times 21/2H (65 \times 56 \times 6 cm)$ Knee space: 27 $1/2W \times 31 3/4D \times 23 7/8H (70 \times 81 \times 61 cm)$ 75W $\times 37 3/4D \times 30H (191 \times 96 \times 76 cm)$





Drawer Side

Top View

5029-10467 Computer Credenza Hutch

One adjustable wood-framed glass shelf; one open storage area; left side facing door with FC707 power bar that has three electrical outlets and one live USB port, (see page 113 for details), one adjustable shelf and one fixed shelf; right side facing door with two adjustable shelves behind; one task light; one light controlled by a three-intensity touch switch 77W x 17 1/4D x 59H (196 x 44 x 150 cm)

5029-10464 Computer Credenza

FC620 power bar with two electrical outlets, phone jack, high speed data ports and USB upstream and downstream. Also offers one electrical outlet and matching data, phone and USB port on the bottom (see page 112 for details); center drawer with drop-front for keyboard use; two utility drawers with a drop in writing insert and a removable pencil tray for use in either drawer and two removable dividers in each drawer; one utility drawer with two removable dividers; one locking file drawer with pendaflex letter/legal filing system; one door with one adjustable shelf and a pullout printer tray; one center shelf in pedestal area Keyboard space: 26 7/8W x 11 5/16D x 2 7/8H (68 x 29 x 7 cm) Knee space: 28 7/8W x 21 1/2D x 24 1/4H (73 x 55 x 62 cm) Printer space: 19 1/2W x 16 3/4D x 15 7/8H (50 x 43 x 40 cm) 74 1/4W x 24D x 31H (189 x 61 x 79 cm)



Top View



Visitor's Side



Drawer Side

5029-10458 Writing Desk

Leather writing surface; center drawer with drop-front for keyboard use; two utility drawers with one drop in writing insert and one removable pencil tray for use in either drawer and two removable dividers in each drawer Keyboard space: 21 $5/16W \times 167/8D \times 2H (54 \times 43 \times 5 \text{ cm})$ Knee space: 53 $1/4W \times 241/2H (135 \times 62 \text{ cm})$ 60W $\times 30D \times 30H (152 \times 76 \times 76 \text{ cm})$



Credenza Open View



5029-30220 Tilt Swivel Chair Tilt swivel; pneumatic gas lift; casters; faux leather seat and back $25 \frac{1}{4} \text{W} \times 26 \frac{1}{2} \text{D} \times 46 \text{H} (64 \times 67 \times 117 \text{ cm})$



For matching bookcase see page 80



Top View



5029-10466 Lateral File
Two locking file drawers with per

Two locking file drawers with pendaflex letter/legal filing system $39.3/4W \times 22D \times 31.1/2H (101 \times 56 \times 80 cm)$



779-10-563 Executive Desk

Center leather top; seven drawers on steel ball bearing slides include center drawer with drop-front for use with keyboard and two file drawers with Pendaflex letter/legal file system, dividers in center drawer, pencil tray which can be used on left or right; left and right pedestal locks which lock center and file drawers; levelers. Desk can be disassembled for delivery. Kneehole opening: $26W \times 24H (66 \times 61 \text{ cm})$ Keyboard area: $25 \text{ 1/2}W \times 18 \text{ 3/4}D \times 3H (65 \times 48 \times 8 \text{ cm})$ $73W \times 37D \times 30 \text{ 1/2}H (185 \times 94 \times 77 \text{ cm})$

For matching bookcase see page 86



Drawer Side



Top View



779-10-467 Hutch

Two wood doors with two adjustable shelves behind each, charging station behind left door; upper light controlled by three intensity touch switch; task light; one adjustable woodframed glass shelf in center; stained top.

Monitor area: $30W \times 22H (76 \times 56 \text{ cm})$ 81 1/2W x 19D x 63 1/2H (207 x 48 x 161 cm)

779-10-464 Credenza

Left facing side tower compartment with one adjustable shelf, CD/disc storage and FC625 Power Director II (see page 113 for details); center drawer on steel ball bearing slides has keyboard tray with patented document-rest keyboard (removable self-storing document stand, removable partitions for storage, with document stand and partitions removed there is enough room for most laptops); right side has pullout printer shelf, one adjustable shelf, one box drawer; levelers.

Keyboard dimensions:

With document stand: 25 1/2W x 12D x 3H (65 x 30 x 8 cm) Without document stand: 25 1/2W x 18 1/2W x 3H (65 x 47 x 8 cm) Tower compartment opening: 13W x 22 3/4D x 21H (33 x 58 x 53 cm) Knee space: 28W x 23D x 24H (71 x 58 x 61 cm) Printer area without shelf: 20 1/2W x 18D x 15H (52 x 46 x 38 cm) 76 1/2W x 26 1/4D x 30 1/2H (194 x 67 x 77 cm)



Charging Station



779-30-220 Chair
Tilt swivel pneumatic gas lift, casters.
25 1/2W x 35 1/2D x 47 1/2H (65 x 90 x 121 cm)



779-10-466 Lateral File Two file drawers with Pendaflex letter/legal file system on steel ball bearing slides, two locks, anti-tilt mechanism; levelers. $39\ 1/2W \times 23D \times 30\ 1/2H\ (100 \times 58 \times 77\ cm)$



Brookhaven

Hardwood Solids with Cherry Veneers; Highly Distressed Medium Clear Cherry Finish

281-10-562 Executive Desk (Wood Top) 281-10-563 Executive Desk (Leather Top)

Seven drawers on steel ball bearing slides include two file drawers with locks, four utility drawers and center drawer with drop-front for use with a keyboard, dividers in center drawer, pencil tray which can be used on left or right; left and right pedestal locks which lock center and file drawers; two pullout writing shelves; levelers. Desk can be disassembled for delivery.

Keyboard/laptop area: 25 1/2W x 21 1/2D x 3H (65 x 55 x 8 cm)

Knee space area: 27W x 24H (69 x 61 cm) 72W x 34D x 30 1/2H (183 x 86 x 77 cm)





281-10-562 Executive Desk (Wood Top)



281-10-563 Executive Desk (Leather Top)

281-10-562 Executive Desk Drawer Side



281-10-467 Hutch

Two outside doors with two adjustable glass shelves and canister light behind each; center section with one wood-framed adjustable glass shelf and light; upper lights are operated by touch switch; task light with separate control under center section; cut-out in back rail for wires. Stained top.

Center monitor area: 32W x 22H (81 x 56 cm)

Side monitor area: 15H (38 cm)

75 1/2W x 15 1/2D x 54H (192 x 39 x 137 cm)

281-10-464 Credenza

Left facing pedestal includes tower compartment that takes vertical or horizontal computers, CD/DVD disc storage and FC625 Power Director II (see page 113 for details); center drawer with drop-front for use with a keyboard; right facing pedestal has pullout writing surface and pullout for printer; levelers.

Keyboard area: 24 1/4W x 15D x 3 3/8H (62 x 38 x 9 cm)

Knee space: $27 \frac{1}{2}W \times 24H (70 \times 61 \text{ cm})$

Printer area: 18W x 19 1/2D x 16H (46 x 48 x 41 cm) Tower area: $10W \times 22D \times 20 \text{ 3/4H } (25 \times 56 \times 53 \text{ cm})$ 72 1/2W x 24 1/2D x 30 1/2H (184 x 62 x 77 cm)

For matching bookcase see page 83



Visitor's Side



Working Side

281-10-453 Executive "L" with Right Return

68 1/4W x 79D x 30 1/2H (173 x 201 x 77 cm)

Consists of:

281-10-468 Left Pedestal Desk

Three drawers on steel ball bearing slides include two utility drawers, partitioned storage tray in top utility drawer, three sections in second utility drawer; one file drawer with Pendaflex hanging file system and center drawer with drop-front for use with a computer; pullout writing shelf; pedestal lock; wire access grommets; levelers. Keyboard/laptop area: 20 3/8W x 19D x 2 7/8H (52 x 48 x 7 cm)

Knee space area: 24 1/2H (62 cm) 68 1/4W x 29D x 30 1/2H (173 x 74 x 77 cm)

281-10-473 Right Pedestal Return

One door with one adjustable shelf and one pullout tray for printer behind; center drawer with drop-front for use with a computer; one utility drawer with partitioned storage tray; all drawers on steel ball bearing drawer slides; pullout writing shelf; wire access grommets; levelers.

Printer area 18W x 19D x 15H (46 x 48 x 38 cm)

Knee space area: 24 1/2H (62 cm)

50W x 25D x 30 1/2H (127 x 64 x 77 cm)

281-30-220 Desk Chair

Tilt and swivel desk chair with pneumatic lift; leather seat and back; casters. 23 1/2W x 28 11/16D x 42H (60 x 73 x 107 cm)



281-10-466 Lateral File

Two file drawers with locks on full extension steel ball bearing guides; anti-tilt mechanism; levelers. 32W x 22D x 31H (81 x 56 x 79 cm)



370-10-467 Computer Credenza Hutch

Two doors with carved leather, charging station behind left door with a FC707 power bar (see page 113 for details), one adjustable and one stationary shelf, right side has two adjustable shelves; center section with one light controlled by three intensity touch switch; one adjustable wood-framed glass shelf; one fixed shelf; task light; stained top. Monitor area: 28 3/4W x 22 1/2H (73 x 57 cm) 76 1/2W x 20D x 58H (194 x 51 x 147 cm)

370-10-464 Computer Credenza

Left facing side tower compartment, two drawers for CD/disc storage and FC625 Power Director II (see page 113 for details); one utility drawer; center drawer features keyboard tray on steel ball bearing slides with patented document-rest keyboard (removable self-storing document stand; removable partitions for storage; with document stand and partitions removed there is enough room for most laptops); right side has pullout printer shelf, one adjustable shelf; one utility drawer with writing slide; levelers. Keyboard dimensions with document stand: 24 3/4W x 12D x 2H (63 x 30 x 5 cm)

Keyboard dimensions without document stand: 24 3/4W x 18 1/4D x 2H (63 x 46 x 5 cm)

Tower compartment opening:

15 1/4W x 10 3/4D x 19H (39 x 37 x 48 cm) Knee space: 25 1/4W x 24H (64 x 61 cm)

Printer area: 18W x 18D x 16 1/4H (46 x 46 x 41 cm)

71 1/4W x 24 1/2D x 30H (181 x 62 x 76 cm)

drawers and center drawer with drop-front for use with a keyboard; two pullout writing slides; pencil tray which can be used left or right, dividers in middle drawer; left and right pedestal lock which locks the middle and file drawer; levelers. Desk can be disassembled for delivery. Kneehole opening: 27W x 24H (69 x 61 cm)

Leather top; seven drawers on steel ball bearing slides include two file

Keyboard space: 27 1/2W x 18 3/4D x 2 1/2H (70 x 48 x 6 cm)

370-10-363 Executive Desk

76 1/2W x 36D x 30H (194 x 91 x 76 cm)

Executive Desk Leather Top



Executive Desk Drawer Side



370-10-563 Executive Desk

Leather top; seven drawers on steel ball bearing slides include two file drawers and center drawer with drop-front for use with a keyboard; two pullout writing slides; pencil tray which can be used left or right, dividers in middle drawer; left and right pedestal lock which locks the middle and file drawer; levelers. Desk can be disassembled for delivery.

Kneehole opening: 27W x 24H (69 x 61 cm) Keyboard space: $27 \frac{1}{2}W \times 18 \frac{3}{4}D \times 2 \frac{1}{2}H (70 \times 48 \times 6 \text{ cm})$ 76W x 36D x 30 1/2H (193 x 91 x 77 cm)

See matching bookcases on page 82



370-10-466 Lateral File

Two file drawers with Pendaflex letter/legal file system on steel ball bearing slides, two locks, anti-tilt mechanism; levelers. 38 1/2W x 22 1/4D x 30H (98 x 57 x 76 cm)



Credenza Open View



Top View



Visitor's Side

370-10-459 Writing Desk Center drawer with drop-front for keyboard; two utility drawers with removable dividers. Keyboard area: $27 \frac{1}{8}W \times 19 \frac{1}{8}D \times 2 \frac{3}{8}H (69 \times 49 \times 6 \text{ cm})$ Knee space: $54 \frac{1}{2}W \times 24 \frac{1}{8}H (138 \times 61 \text{ cm})$ 66W x 32D x 30H (168 x 81 x 76 cm)



370-30-220 Tilt Swivel Chair Leather seat and back, tilt swivel, pneumatic gas lift, casters. 24W x 29 3/4D x 43 1/2H (61 x 76 x 110 cm)

Drawer Side



European Renaissance II

Hardwood Solids with Cherry and Myrtle Burl Veneers; Dark, Rich Brown Finish with Some Physical Distressing

374-10-562 Executive Desk

Seven drawers on metal ball bearing slides include two file drawers with Pendaflex letter/legal filing system and center drawer with drop-front for use with a keyboard; two pullout writing slides; two pencil trays, dividers in middle drawer; left and right pedestal lock; levelers; base disassembles for delivery.

Kneehole space: 27 7/8W x 30 1/8D x 24 5/16H (71 x 77 x 62 cm) Keyboard space: 25 3/8W x 17 9/16D x 2 9/16H (64 x 44 x 6 cm) 73 1/4W x 37 1/4D x 30 3/4H (186 x 95 x 78 cm)



Top View



Drawer Side



374-10-467 Computer Credenza Hutch

Two doors, one adjustable shelf, one stationary shelf and charging station behind left door, two adjustable shelves behind right door; one wood-framed adjustable glass shelf and one stationary shelf in center; one canister light operated by three-intensity touch switch, task light; stained top. $79.3/4 \times 19.1/4 \times 59.3/4 \times 19.1/4 \times 19$

374-10-464 Computer Credenza

Left pedestal with one file drawer with Pendaflex letter/legal filing system, one box drawer with removable dividers, and one box drawer with pencil tray and writing insert; pedestal lock; right pedestal with one box drawer with pencil tray and writing insert, one door opening to reveal one adjustable shelf and printer pullout on metal ball bearing slides; center drawer with drop-front for use with a keyboard; FC620 power bar in top with two grounded electrical outlets on top and one on bottom, phone jack, high speed data ports, and USB upstream and downstream (see page 112 for details). Levelers

Kneehole space: $28W \times 22 \text{ 3/8D} \times 24 \text{ 1/8H} (71 \times 57 \times 61 \text{ cm})$ Keyboard space: $25 \text{ 1/2W} \times 13 \text{ 1/2D} \times 25 \text{ /8H} (65 \times 34 \times 7 \text{ cm})$ Printer space: $20W \times 17 \text{ 1/2D} \times 16H (51 \times 44 \times 41 \text{ cm})$ $76 \text{ 1/2W} \times 26 \text{ 1/4D} \times 30 \text{ 3/4H} (194 \times 67 \times 78 \text{ cm})$



Power Bar in Credenza Top



Power Bar in Credenza Top



Pencil Tray and Writing Insert



Printer Pull-Out Shelf

See matching bookcases on page 78 & 85



Top View



374-10-459 Writing Desk

Three drawers on metal ball bearing slides which includes two utility drawers with pencil tray and one center drawer with drop-front for use with keyboards; two pullout writing slides; assembly required. Levelers Kneehole space: 51 $3/8W \times 33D \times 24H$ ($130 \times 84 \times 61$ cm) Keyboard space: 24 $3/4W \times 19$ $9/16D \times 2$ 1/2H ($63 \times 50 \times 6$ cm) $66W \times 37D \times 30$ 1/2H ($168 \times 94 \times 77$ cm)



374-30-220 Tilt Swivel Chair Tilt swivel, pneumatic gas lift; casters, assembly required. 27W x 31D x 43H (69 x 79 x 109 cm)



374-10-466 Lateral File
Two locking file drawers with Pendaflex letter/
legal file system on metal ball bearing slides,
anti-tilt mechanism, finished top. Levelers
39 1/2W x 23 1/4D x 30 3/4H (100 x 59 x 78 cm)



698-10-459 Writing Desk

Wood top with leather panel in center; four drawers include center drawer with drop-front for use with keyboard; two utility drawers on the right side with drop-in writing slide on top drawer; one file drawer on the left side with Pendaflex letter/legal file system on steel ball bearing slides; levelers. Ships KD. Keyboard area: 22 1/4W x 19 3/4D x 3 1/4H (57 x 50 x 8 cm) 65 3/4W x 35 3/4D x 31 3/4H (167 x 91 x 81 cm)



Executive Desk Drawer Side

bookcase see page 80

For matching



Drawer Side



Top View



File Drawer and Keyboard Drawer

Beladora

Hardwood Solids with Maple, Olive Ash Burl and Walnut Veneers with Resin Accents; Caramel Finish with Gold Tipping

698-10-467 Credenza Hutch

Left door opens to reveal one adjustable shelf, one stationary shelf and charging station with a FC707 power bar (see page 113 for details); right door opens to reveal one adjustable shelf; upper light controlled by three intensity touch switch; one adjustable wood-framed glass shelf in center; task light. Stained top. Monitor area: $29 \times 18 (74 \times 46 \text{ cm})$ 76 $1/4W \times 18D \times 59H (194 \times 46 \times 150 \text{ cm})$

698-10-464 Credenza

Left facing side tower compartment with one adjustable shelf, CD/disc storage and FC625 Power Director II (see page 113 for details); center drawer features keyboard tray on steel ball bearing slides with patented document-rest keyboard (removable self-storing document stand; removable partitions for storage; with document stand and partitions removed there is enough room for most laptops); right side has pullout printer shelf, one utility drawer with writing slide; levelers.

Keyboard dimensions with document stand: $26 1/2W \times 11D \times 3 1/4H (67 \times 28 \times 8 \text{ cm})$ Keyboard dimensions without document stand: $26 1/2W \times 17 1/2D \times 3 1/4H (67 \times 44 \times 8 \text{ cm})$ Tower compartment opening: $11 1/4W \times 20 1/2D \times 18H (29 \times 52 \times 46 \text{ cm})$ Knee space: $26 1/4W \times 24H (67 \times 61 \text{ cm})$

Printer area: 19W x 16 3/4D x 13H (48 x 43 x 33 cm) 73 3/4W x 24D x 31H (187 x 61 x 79 cm) 698-10-463 Executive Desk

72W x 37 3/4D x 31 1/4H (183 x 96 x 79 cm)

Wood top with leather panel in center; seven drawers on steel ball bearing slides include two file drawers with Pendaflex letter/legal file system; two pedestal locks lock the file and center utility drawer, three writing slides include one on visitor side; center drawer has drop-front for use with keyboard; levelers. Can be disassembled for delivery into top with drawers, two pedestals, and modesty panel.

Knee space: 25 1/4W x 24H (64 x 61 cm)



Executive Desk Top View



698-30-220 Swivel Desk Chair Tilt swivel, pneumatic gas lift, casters. $25W \times 27 \frac{1}{2}D \times 45 \frac{1}{4}H$ (64 × 70 × 115 cm)



698-10-466 Lateral File
Two file drawers with Pendaflex letter/legal file
system on steel ball bearing slides, two locks, anti-tilt
mechanism; levelers.
39 3/4W x 21D x 32 1/2H (101 x 53 x 83 cm)



Credenza and Hutch Open View





For matching bookcase see page 86



Three drawers include center drawer with drop-front for use with a keyboard; two utility drawers; power outlet with

Keyboard area: 24 1/2W x 21 1/8D x 2 3/4H (62 x 54 x 7 cm)

phone and data outlets; levelers; ships KD.

864-10-459 Leg Desk

Knee space: 24H (61 cm)

864-10-466 Lateral File

Two file drawers with locks on steel ball bearing slides; anti-tilt mechanism; levelers. 36 3/4W x 24D x 30 1/4H (93 x 61 x 77 cm)



864-30-220 Desk Chair Tilt and swivel desk chair with pneumatic gas lift; leather seat and back; casters.

24 3/4W x 25 3/8D x 39 3/8H (63 x 64 x 100 cm) hookerfurniture.com 71

864-10-467 Hutch

Preston Ridge

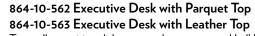
Two wood-framed glass doors open to provide access to a light and adjustable glass shelf; center section with light and wood-framed adjustable glass shelf; lights under door compartments; cut-out in back rail for wires. Stained top. Center monitor area: 29 1/2W x 24H (75 x 61 cm) Side monitor area: 16 1/4H (41 cm) 79W x 19 1/8D x 52 3/4H (201 x 49 x 134 cm)

Hardwood Solids with Cherry Veneers; Black Rub-Through Finish with Physical Distressing

864-10-464 Credenza

Left facing door opens to provide access to tower compartment which takes vertical/horizontal computers, pullout CD/DVD tray and FC625 Power Director II (see page 113 for details); center drawer with drop-front for use with keyboard; right facing pedestal has one utility drawer with drop-in work surface, one door opens to provide access to pullout for printer; levelers.

Tower compartment: 12W x 19D x 20 7/8H (30 x 48 x 53 cm) Printer compartment: 18W x 18D x 15H (46 x 46 x 38 cm) Keyboard area: 25W x 16 3/8D x 3H (64 x 42 x 8 cm) Knee space: 24W x 24H (61 x 61 cm) 76 7/8W x 24 7/8D x 30H (195 x 63 x 76 cm)



Two pullout writing slides; seven drawers on steel ball bearing slides include two file drawers, four utility drawers and center drawer with drop-front for use with a keyboard; two pedestal locks; kneehole drawer lock; bookcase back with adjustable shelf; levelers. Keyboard area: $28W \times 19 \frac{1}{2D} \times 27/8H (71 \times 50 \times 7 \text{ cm})$ Knee space: 27 1/8W x 20 7/8D x 23 7/8H (69 x 53 x 61 cm) 75W x 37 3/4D x 30 1/4H (191 x 96 x 77 cm)



864-10-562 Executive Desk Parquet Top



864-10-563 Executive Desk Leather Top



Executive Desk Drawer Side

Credenza Open View



Rhapsody

Hardwood Solids, Pecan Veneers, Glass, Metal



5070-10445 Bookcase

One adjustable wood framed glass shelf; two adjustable wood shelves; two doors with one adjustable shelf behind; one light $45Wx 17 \frac{1}{4}D \times 90H (114 \times 44 \times 229 cm)$



Shown Left: 5070-10225 Double Bookcase (with ladder & rail)

86 1/2W x 20 1/2D x 104H (220 x 52 x 264 cm) Consists Of:

5070-10256 Bookcase Ladder 20W x 3D x 77H (51 x 8 x 196 cm)

5070-10259 Double Bookcase Rail 77 1/2W x 3 1/2D x 3H (197 x 9 x 8 cm)

5070-10465 Double Bookcase Base
Two sets of doors with one adjustable shelf

behind each set 82 1/4W x 19D x 31H (209 x 48 x 79 cm)

82 1/4W x 19D x 31H (209 x 48 x 79 cm) 5070-10469 Double Bookcase Hutch

Two adjustable wood-framed glass shelves; six adjustable shelves; two lights controlled by a three-intensity touch switch

86 1/2W x 21D x 73 1/2H (220 x 53 x 187 cm)

5070-10226 Double Bookcase (without ladder & rail) 86 1/2W x 20 1/2D x 104H (220 x 52 x 264 cm) Consists Of:

5070-10465 Double Bookcase Base

Two sets of doors with one adjustable shelf behind each set $82\ 1/4W \times 19D \times 31H (209 \times 48 \times 79\ cm)$ 5070-10469 Double Bookcase Hutch

Two adjustable wood-framed glass shelves; six adjustable shelves; two lights controlled by a three-intensity touch switch 86 1/2W x 21D x 73 1/2H (220 x 53 x 187 cm)



Sheridan

Mahogany Solids & Veneers

5038-10267 Bookcase Hutch

Three adjustable wood-framed glass shelves; six adjustable shelves; three lights controlled by a three-intensity touch switch $74W \times 18D \times 57 \text{ 1/2H}$ (188 x 46 x 146 cm)

5038-10265 Bookcase Base

One drop front drawer; one utility drawer; one locking file drawer with pendaflex letter/legal filing system; two doors with one adjustable shelf behind each door 72W x 17D x 30 1/2H (183 x 43 x 77 cm)



Sheridan

Mahogany Solids & Veneers

5038-10446 Bunching Bookcase

(Two shown)

One adjustable wood-framed glass shelf; one adjustable shelf; two doors with one adjustable shelf behind; one light controlled by a three-intensity touch switch 32W x 15D x 84H (81 x 38 x 213 cm)



Lorimer Hardwood Solids, Hickory Veneer, Glass



5065-10470 Open Bookcase Two adjustable shelves; one locking file drawer with pendaflex letter/legal filing system 24W x 16D x 60H (61 x 41 x 152 cm)



5065-10475 Barrister Bookcase Three wood-framed beveled glass barrister doors; two fixed shelves 32W x 16 1/2D x 60H (81 x 42 x 152 cm)



5065-10477 Door Bookcase Two doors with two adjustable shelves behind; one locking file drawer with pendaflex letter/legal filing system 36W x 16 1/2D x 60H (91 x 42 x 152 cm)



Wendover

Hardwood Solids, Cherry Veneer, Bonded Leather; Physical Distressing



1037-11304 Utility Bookcase Pedestal

(Two shown)
Six compartments with four removable vertical partitions; two drawers $34W \times 17D \times 36 \text{ 1/4H} (86 \times 43 \times 92 \text{ cm})$



Felton

Hardwood Solids, Walnut Veneer

9003-10445 Bunching Bookcase (Two shown)

(Iwo shown)
Two adjustable shelves; two doors with
one adjustable shelf behind
32W x 14D x 80H (81 x 36 x 203 cm)



Ludlow

Hardwood Solids, Walnut Veneers, Fabric, Glass

1030-11353 Bunching Bookcase

(Two shown)
Two sliding glass doors with fretwork; two adjustable shelves; one fixed shelf
48W x 18D x 66H (122 x 46 x 168 cm)





European Renaissance II

Hardwood Solids, Myrtle Burl, Clear Maple, Walnut & Cherry Veneers; Physical Distressing

374-10-450 Wall End Unit Left/Right (Two Shown)

One adjustable wood-framed glass shelf; three adjustable shelves; one fixed shelf; one light controlled by a three-intensity touch switch

17W x 17D x 88H (43 x 43 x 224 cm)

374-10-446 Door Bookcase 32"

One adjustable wood-framed glass shelf; two adjustable shelves; two doors with one adjustable shelf behind; one light controlled by a three-intensity touch switch $32W \times 17D \times 88H (81 \times 43 \times 224 cm)$

374-10-448 Wall Bookcase 48"

Two adjustable wood-framed glass shelves; four adjustable shelves; two doors with one adjustable shelf behind each; one light controlled by a three-intensity touch switch $48W \times 17D \times 88H (122 \times 43 \times 224 \text{ cm})$

374-10-447 Glass Door Bookcase

Two wood-framed beveled glass doors; one adjustable wood-framed glass shelf; two adjustable shelves; two doors with one adjustable shelf behind; one light controlled by a three-intensity touch switch $32W \times 17D \times 88H (81 \times 43 \times 224 \text{ cm})$

Cherry Creek

Hardwood Solids and Cherry Veneers; Clear Medium Brown Finish; Very Light Distressing; Antique Metal Finished Hardware

258-70-450 Wall End Unit Left/Right (Two shown)

Three adjustable wood-framed glass shelves; one adjustable shelf; two stationary shelves; one light controlled by three intensity touch switch. Levelers. Stained top. $24\,1/4W \times 13D \times 87H$ (62 x 33 x 221 cm)

258-70-446 32" Wall Storage Cabinet (Two shown) Three adjustable wood-framed glass shelves; two bottom doors with one adjustable shelf behind; one light controlled by three intensity touch switch. Levelers. Stained top. $32W \times 16 \ 1/2D \times 87H \ (81 \times 42 \times 221 \ cm)$

258-70-448 Wall Bookcase

Six adjustable wood-framed glass shelves; two stationary shelves; two wood-framed doors open to reveal one adjustable shelf behind each door; two lights controlled by three intensity touch switch. Levelers. Stained top. $52W \times 16 \text{ 1/2D} \times 87H \text{ (132 x 42 x 221 cm)}$

78 hookerfurniture.com



Beladora

Hardwood Solids with Maple, Olive Ash Burl and Walnut Veneers with Resin Accents; Caramel Finish with Gold Tipping

698-10-267 Bookcase Hutch

One canister light in each section operated by one touch switch, three adjustable wood-framed glass shelves in each section; stained top. 78 1/4W x 23 1/4D x 60 1/2H (199 x 59 x 154 cm)

698-10-265 Bookcase Base

Two doors with one adjustable shelf behind each; one drop-front drawer, one utility drawer, one file drawer; levelers. Finished top. 76W x 22D x 32H (193 x 56 x 81 cm)



Open View

Grandover

Hardwood Solids, Madrone Burl, Black Walnut, Cherry & Maple Veneer, Leather

5029-10267 Bookcase Hutch

Six adjustable wood-framed glass shelves; three adjustable shelves; three lights controlled by a three-intensity touch switch 77 3/4W x 23D x 58H (197 x 58 x 147 cm)

5029-10265 Bookcase Base

Two doors with one adjustable shelf behind each; one drawer with drop-front; one utility drawer; one locking file drawer 76W x 22D x 32H (193 x 56 x 81 cm)



Drop-front Drawer



Locking File Drawer

See page 59 for details on desk and chair



3005-10528 Add on Two Door Bookcase 3005-10527 Two Door Bookcase Ebony/Drift

Two sliding doors with one adjustable wood-framed glass shelf behind each; must be used

64 1/4W x 16 3/4D x 30 3/4H (163 x 43 x 78 cm)

(stand alone) Ebony/Drift

Two sliding doors with one adjustable woodframed glass shelf behind each; two canister lights controlled by three-intensity touch switch 66W x 17 1/2D x 39 1/2H (168 x 44 x 100 cm)



3005-10-527 Two Door Bookcase can be used alone



Telluride

Hardwood Solids with Cherry Veneers; Black Finish with Reddish Brown Rub-Through; Glaze Hang-up

370-10-446 Bunching Bookcase with Doors

One adjustable wood-framed glass shelf; one adjustable shelf; two doors with one adjustable shelf behind; one canister light controlled by three-intensity touch switch $36W \times 18D \times 86H (91 \times 46 \times 218 \text{ cm})$

Open bookcase (right) is no longer available



Hardwood Solids with Maple Veneers; Black Rub-Through Finish with Natural Finish

239-10-353 Bookcase

Two sliding glass doors; two adjustable shelves; one stationary shelf; two drawers; finished top. Levelers; $48W \times 18D \times 68H (122 \times 46 \times 173 \text{ cm})$





Telluride

Hardwood Solids with Cherry Veneers; Black Finish with Reddish Brown Rub-Through; Carved Leather; Nailhead Trim; Glaze Hang-up

370-10-267 Bookcase Hutch

Canister light in each section operated by one touch switch, one adjustable wood framed glass shelf and two wood shelves in each section. Stained top. 77 $1/4W \times 20D \times 58H (196 \times 51 \times 147 \text{ cm})$

370-10-265 Bookcase Base

Two carved leather doors with one adjustable shelf behind each; one utility drawer with dividers, one file drawer with Pendaflex letter/legal file system on steel ball bearing slides; levelers. Finished top. 72 $1/4W \times 22 1/2D \times 30H (184 \times 57 \times 76 \text{ cm})$

Brookhaven

Hardwood Solids with Cherry Veneers; Highly Distressed Medium Clear Cherry Finish

281-10-541 Left Bookcase

Four adjustable shelves; one stationary shelf; levelers. Stained top. $25\ 5/8W \times 14\ 5/8D \times 78H\ (65\times 37\times 198\ cm)$

281-10-545 Open Bookcase

One canister light operated by touch switch; one adjustable wood-framed glass shelf; three adjustable shelves; one stationary shelf; levelers. Stained top. 45W x 17 1/2D x 82 3/8H (114 x 44 x 209 cm)

281-10-542 Right Bookcase

Four adjustable shelves; one stationary shelf; levelers. Stained top. 25 5/8W x 14 5/8D x 78H (65 x 37 x 198 cm)





Whitney

Hardwood Solids, Cherry & Birch Veneer

659-10-446 Bunching Bookcase (Three shown)

One adjustable wood-framed glass shelf; one adjustable shelf; one drawer; two doors with one adjustable shelf behind; one canister light controlled by threeintensity touch switch 32W x 16D x 80H (81 x 41 x 203 cm)





Hardware backplate can be turned to show a square or diamond.





Danforth

Birch Solids with Cherry Veneers; Rich, Medium Brown Finish

388-10-422 Tall Bookcase

Three adjustable shelves, one stationary shelf, finished top, levelers. 32 1/4W x 16D x 78 1/4H (82 x 41 x 199 cm)

388-10-420 Low Bookcase

One adjustable shelf; levelers; finished top. 32W x 16D x 30 1/2H (81 x 41 x 77 cm)

European Renaissance II

Hardwood Solids with Cherry and Myrtle Burl Veneers; Dark, Rich Brown Finish with Some Physical Distressing



(Shown right)

374-10-225 Double Bookcase with Ladder & Rail 86 1/2W x 20D x 104 1/2H (220 x 51 x 265 cm)

374-10-465 Double Bookcase Base

Two sets of two doors with one adjustable shelf behind each set; finished top. Levelers. 81 1/4W x 18D x 30 1/4H (206 x 46 x 77 cm) 374-10-469 Double Bookcase Hutch Two wood-framed adjustable glass shelves, four adjustable shelves and two fixed shelves; two canister lights; stained top. Cannot be used alone, must be

> used with 374-10-465. $86 \frac{1}{2}W \times 20D \times 74 \frac{1}{4}H (220 \times 51 \times 189 \text{ cm})$ 374-10-256 Bookcase Ladder $20W \times 3D \times 77H$ (51 x 8 x 196 cm) 374-10-259 Double Bookcase Rail 77 1/2W x 3 3/4D x 3H (197 x 10 x 8 cm)





374-10-226 Double Bookcase

86 1/2W x 20D x 104 1/2H (220 x 51 x 265 cm) Consists of:

374-10-465 Double Bookcase Base

Two sets of two doors with one adjustable shelf behind each set; finished top. Levelers. 81 1/4W x 18D x 30 1/4H (206 x 46 x 77 cm)

374-10-469 Double Bookcase Hutch

Two wood-framed adjustable glass shelves, four adjustable shelves and two fixed shelves; two canister lights; stained top. Cannot be used alone, must be used with 374-10-465. 86 1/2W x 20D x 74 1/4H (220 x 51 x 189 cm)



North Hampton

Hardwood Solids with Maple Veneers; Handpainted; Rich Maple Finish on Tops and Door and Drawer Panels; Black Finish with Rub-Through on Base

779-10-445 Single Bookcase

Canister light operated by touch switch; one adjustable wood-framed glass shelf; two adjustable wood shelves; two drawers on steel ball-bearing slides; levelers; stained top. $40W \times 19D \times 90 \, 1/2H \, (102 \times 48 \times 230 \, cm)$



It's an office in a box... and oh, what a box! Craftsmanship, exquisite finishes and a superb selection of lumber combine to create a piece you'll be proud to own. Cabinets offer wraparound doors, which open to reveal a virtual workhorse... tower compartment, adjustable shelves, file drawer, pull out writing surfaces, all with wire

management.

computer cabinet

Brookhaven

Hardwood Solids with Cherry Veneers; Highly Distressed Medium Clear Cherry Finish

281-10-309 Computer Cabinet

Left facing side: bi-fold door, task light, adjustable half shelf, double pullout keyboard/work surface, FC625 Power Director II (see page 113 for details); pullout shelf for printer, tower compartment with adjustable shelf, levelers. Right facing side: drop-down work surface door, one adjustable shelf, two drawers, locking file drawer, levelers. Wire access to all compartments in both sections. Finished top. Monitor area: $33W \times 261/2H$ (84×67 cm)

Keyboard area: 25W x 9 1/4D x 2 7/8H (64 x 23 x 7 cm)

Knee space: 24H (61 cm)

Tower compartment: 10 5/8W x 22D x 16 1/8H (27 x 56 x 41 cm) Printer area: 20 1/2W x 19 1/8D x 13 1/8H (52 x 49 x 33 cm) 55 1/4W x 25 1/2D x 62H (140 x 65 x 157 cm)

Preston Ridge

Hardwood Solids with Cherry Veneers; Black Rub-Through Finish with Physical Distressing

864-10-445 Bookcase

Three adjustable shelves; two doors open to provide access to one adjustable shelf; levelers. Stained top. $36W \times 14D \times 84 \text{ 1/2H (91 x 36 x 215 cm)}$





secretaries

With the look of a treasured antique but with function for today, our secretaries makes a great accent or focal point for that special room, while offering a place to display collectibles and use a pull-down writing surface.





500-50-833 Handpainted Secretary

Poplar & hardwood solids

Drop face work surface which includes four small drawers & six cubbies; FC620 power bar with two electrical outlets, phone jack, high speed data ports and USB upstream and downstream (see page 112 for details); three drawers the full width of the base 44W x 23 3/4D x 44 3/8H (112 x 61 x 115 cm)



Open View

500-50-545 Secretary

Hardwood Solids with Ash Burl and Cherry Veneers 27W x 20 1/2D x 85H (69 x 52 x 216 cm) Consists of:

500-50-094 Secretary Hutch

One wood-framed glass door opens to provide access to three glass shelves, light with touch light control.

27W x 11 1/4D x 44H (69 x 29 x 112 cm)

500-50-093 Secretary Base

Drop-lid opens to reveal four small drawers and three cubbyholes, support slides automatically pull out when lid is opened; two utility drawers, one double file drawer; finished top for use freestanding. $24W \times 20 \frac{1}{2}D \times 41H (61 \times 52 \times 104 cm)$

500-50-824 Secretary

Hardwood Solids & Northeast Birch Veneer 50 1/4W x 26 1/8D x 90H (128 x 66 x 229 cm) Consists of:

500-50-825 Secretary Hutch

Two adjustable / removable wood shelves 50 1/4W x 16 1/2D x 48H (128 x 42 x 122 cm) 500-50-826 Secretary Base

Drop front work surface which includes two wooden drawers & cubbies; four large drawers the full width of base; wire management 50 1/4W x 26 1/8D x 42H (128 x 66 x 107 cm)



Open View



Open View


500-50-699 Jacobean Twist Leg Writing Desk

Hardwood Solids with Cherry Veneers; Leather Top flips open to reveal six pigeonholes and a brown leather writing surface with gold tooling; one drawer 28W x 16 1/4D x 33 1/4H (71 x 41 x 84 cm)









There's just something about a favorite desk that brings out the genius in you. Pick your favorite from our selection of decorative writing desks, and soon you'll find that you do your best thinking with your elbows propped

hookerfurniture.com

Above:

638-50003 Bennett X-Base Writing Desk

Hardwood Solids and Pine Veneers, Leather Three drawers; center drawer has drop-front; two outside drawers drawers each have a pull out writing slide 60W x 30D x 31H (152 x 76 x 79 cm)



Top View

Left:

638-10006 Fluted Kidney Desk

Poplar Solids; Center drawer with drop-front for keyboard use; one locking file drawer with Pendaflex letter/legal filing system and wallpaper interior; two drawer's w/wallpapered interior Keyboard space: 21 3/8W x 16 1/4D x 1 7/8H (54 x 41 x 5 cm) Knee space: 24 3/8W x 16 1/8D x 24 3/4H (62 x 41 x 63 cm) 60W x 30D x 30H (152 x 76 x 76 cm)



Wallpapered Drawer Interior



Top View



638-10005 Architectural Writing Desk

Rubberwood, Oak Veneer

Center drawer with drop-front for keyboard use; two utility drawers with one drop in writing insert that can be used on either side Keyboard space: 23W x 18D x 3 1/2H (58 x 46 x 9 cm) Knee space: 48 5/8W x 30D x 24 1/4H (124 x 76 x 62 cm) 60W x 30D x 30H (152 x 76 x 76 cm)



638-50053 Palladium Writing Desk

Rubberwood, Oak veneers; One drop-front drawer Keyboard space: $20W \times 159/16D \times 23/8H (51 \times 40 \times 6 cm)$ Knee Space: 34 3/4W x 35 3/4D x 25 3/4H (88 x 91 x 65 cm) 42W x 24D x 30H (107 x 61 x 76 cm)



638-50004 Sofia Writing Desk

Hardwood Solids and Veneers Three drawers; center drawer has dropfront; finished on all sides $42W \times 24D \times 30H (107 \times 61 \times 76 cm)$





Mélange

638-50059 Alexis Writing Desk

Hardwood Solids & Veneers
One drop front center drawer
48W x 20D x 30H (122 x 51 x 76 cm)



Top View



638-10009 Cane Writing Desk with Antiqued Mirror Insert

Poplar Solids, Cane, Antique Mirror
Center drawer with drop-front for keyboard use
Keyboard space:
21 1/4W x 14 1/2D x 2 1/2H (54 x 37 x 6 cm)
Knee space:
33W x 26D x 25H (84 x 66 x 64 cm)
54W x 26D x 30 1/4H (137 x 66 x 77 cm)



Top View



638-10002 Bondurant Desk

Poplar Solids, Leather, Robus Leather Center leather writing surface; center drawer with drop-front for keyboard use; six utility drawers w/wallpapered interior; right side facing top drawer has a drop-in writing insert; one locking file drawer Keyboard space: $24W \times 17D \times 2H (61 \times 43 \times 5 \text{ cm})$ Knee space: $26W \times 24H (66 \times 61 \text{ cm})$ $60W \times 30D \times 30H (152 \times 76 \times 76 \text{ cm})$



Lateral File Open View

638-10003 Bondurant Lateral File

Poplar Solids, Leather
Two locking file drawers with Pendaflex letter/
legal filing system and wall paper interior
32 1/4W x 22D x 31 1/4H (82 x 56 x 79 cm)





Classique

Hardwood Solids, Okume Veneers

5067-10460 Knee-Hole Desk

Center drawer with drop front for keyboard use; two drawers with one removable writing insert and pencil tray for use in either drawer and three slots with two removable dividers in each drawer; two utility drawers; two locking file drawers with pendaflex letter/legal filing system Keyboard space:

23 5/8W x 20 1/8D x 2 3/4H (60 x 51 x 7 cm) Knee space: 25 1/2 x 24 5/16 (65 x 62 cm) 60W x 30D x 30 1/2H (152 x 76 x 77 cm)



Top View



Visitor's Side

94 hookerfurniture.com

5067-10458 Writing Desk

Center drawer with drop front for keyboard use (note, drawer doesn't lock, decorative escutcheon for looks only); two drawers with one removable writing insert and pencil tray that can be used in either drawer and three slots with two removable dividers in each drawer Keyboard space:

16 1/4W x 15 5/16D x 3H (41 x 39 x 8 cm) Knee space: 41 1/2 x 24 1/2 (105 x 62 cm) 52W x 24D x 30 1/2H (132 x 61 x 77 cm)



Top View



Visitor's Side

Lorimer

Hardwood Solids, Hickory Veneer, Glass

5065-10458 Writing Desk

Center drawer with drop front for keyboard use; two drawers with one removable writing insert and pencil tray for use in either drawer and three slots with two removable dividers in each drawer Keyboard space: 22W x 17 7/16D x 2 7/8H (56 x 44 x 7 cm) Knee space: 47 1/4W x 24 1/4H (120 x open x 62 cm)

60W x 30D x 30 1/2H (152 x 76 x 77 cm)



Top View



Drawer Side



5086-10442 Leg Desk Hardwood Solids, Cherry & Mappa Veneer Three drawers Knee space: 34 1/4W x 24 3/8H (87 x 62 cm) 42W x 21D x 30H (107 x 53 x 76 cm)



Top View



Visitor's Side





Primrose Hill

Hardwood Solids, Hickory Veneers, Resin, Fabric, Cane

5058-10001 Writing Desk

Wheat Field finish Drop front drawer 42W x 26D x 30H (107 x 66 x 76 cm)

5058-75410 Twill Side Chair

Wheat Field finish 20 3/4W x 27D x 40 1/2H (53 x 69 x 103 cm)



Top View

hookerfurniture.com

Primrose Hill

Hardwood Solids, Hickory Veneers, Resin, Fabric, Cane

5060-10002 Oval Writing Desk Trellis White finish

Three drawers with drop front center drawer; removable wood work surface panel in one drawer 54W x 25D x 31 1/4H (137 x 64 x 79 cm)

5060-75410 Cane Side Chair

Trellis White finish 20 1/2W x 24 3/4D x 40 1/4H (137 x 64 x 9 cm)



5031-10460 Writing Desk

Poplar Solids, Black Walnut Veneer Center drawer with drop-front for keyboard use; left side has one locking file drawer with Pendaflex letter/legal filing system; right side has two drawers with a writing insert in the top drawer; bookcase back Keyboard space: 26 9/16W x 15D x 3 1/4H (67 x 38 x 8 cm) Knee space: 28 9/16W x 24 1/4H (73 x 62 cm) 63W x 28 3/4D x 30H (160 x 73 x 76 cm)



Top View



Visitor's Side

5035-10571 Writing Desk Poplar Solids, Movingui Veneer FC620 power bar with surge protector is accessible from the desk top, center keyboard drawer, and from underneath the unit (see page 112 for details); roll top; top writing surface slides out for laptop use; center drawer; two utility drawers; four small drawers in the top section; seven pigeon holes Keyboard space: 17 1/8W x 12 13/16D x 2 1/4H (43 x 33 x 6 cm) Knee space: 38W x 24H (97 x 61 cm) 44 1/4W x 20 1/4D x 41 1/2H (112 x 51 x 105 cm)

5035-30220 Tilt Swivel Chair

Rubberwood, Fabric Tilt swivel; pneumatic gas lift 19 3/4W x 23 3/4D x 40H (50 x 60 x 102 cm)









Wendover

Poplar Solids, Cherry Veneer and Light Physical Distressing

1037-71201 Leg Desk

Center drawer with drop-front for keyboard use; one locking file drawer on left side with Pendaflex letter/legal filing system; two drawers on right side with removable dividers, top drawer has writing insert; finished back Keyboard space:

26W x 15 7/8D x 2 1/4H (66 x 40 x 6 cm) Knee space:

28W x 29 5/16D x 24 1/8H (71 x 74 x 61 cm) 64W x 32D x 30H (163 x 81 x 76 cm)

Matching bookcase and hutch on pages 20 & 21



Top View



Brookhaven

Hardwood Solids with Cherry Veneers; Highly Distressed Medium Clear Cherry Finish

281-10-458 Leg Desk

Two utility drawers; center drawer with drop-front for use with a keyboard; FC620 power outlet with phone and data outlets (see page 112 for details); levelers. Keyboard area: 23 1/4W x 15 7/8D x 3H (59 x 40 x 8 cm) 60W x 30D x 30 1/4H (152 x 76 x 77 cm)

281-30-275 Tilt Swivel Chair

Tilt and swivel desk chair with pneumatic gas lift; buffalo split leather seat; casters. 23 1/2W x 25 1/4D x 37 1/4H to 40H (60 x 64 x 95 to 102 cm)



Leg Desk Keyboard Drawer



3002-10458 Writing Desk 60" Dune/Beach 3005-10458 Writing Desk 60" Ebony/Drift (Shown above)

Hardwood Solids, Ash Veneer, Robus Leather Center leather writing surface; one center drawer with drop-front; two utility drawers with writing insert that can be used on either side Keyboard space $24W \times 22 \frac{3}{4}D \times 11/2H (61 \times 58 \times 4 cm)$ Knee space 51 1/4W x 24 5/8H (130 x 63 cm) 60W x 30D x 30H (152 x 76 x 76 cm)



Ebony; Hardwood Solids, Gold Black Tweed Fabric #542, Nailheads 22W x 26D x 46H (56 x 66 x 117 cm)

Drawer Side



Visitor's Side




Top View



Visitor's Side



Top View hookerfurniture.com 99



Hardwood solids, with ash burl boarder and walnut veneer. A rich brown finish with physical distressing. Antique finished knobs; assembly required.

500-10-011 Writing Desk

Two utility drawers on metal ball bearing guides with a writing insert that can be used on either side, one center drawer with drop-front for use with a keyboard. Levelers Kneehole space: $23 \frac{1}{2} \times 29 \frac{11}{16} \times 24 \frac{15}{16} + (60 \times 76 \times 63 \text{ cm})$ Keyboard area: $22 \frac{1}{16} \times 19 \frac{1}{4} \times 2 \frac{1}{4} + (59 \times 49 \times 6 \text{ cm})$ $60W \times 30D \times 30H$ $(152 \times 76 \times 76 \text{ cm})$



Top View



Visitor's Side

Triesta

Hardwood Solids with Maple Veneers; Black Rub-Through Finish with Natural Finish on Tops

239-10-442 Writing Desk

Wood top; drop-front keyboard drawer; two utility drawers; finished back; levelers. Ships KD. Keyboard area: 18 3/4W x 17 1/4D x 3H (48 x 44 x 8 cm) Knee space: 35W x 24H (89 x 61 cm)

Knee space: 35W x 24H (89 x 61 cm) 42W x 26D x 30 1/4H (107 x 66 x 77 cm)

239-30-310 Side Chair

Fabric Seat 20 $1/2W \times 23D \times 38H (52 \times 58 \times 97 \text{ cm})$



241-10 Hardwood Solids with Cherry Veneers; Clear Reddish Brown Finish; Antique Finished Hardware

241-10-442 Writing Desk

Wood top; drop-front keyboard drawer; finished back; levelers. Ships KD. Keyboard area: 21 1/2W x 16 1/4D x 2 1/4H (55 x 41 x 6 cm) Knee Space: 30W x 20H (76 x 51 cm) 42W x 26D x 30 1/4H (107 x 66 x 77 cm)

241-30-310 Side Chair

Fabric Seat. 21W x 23D x 38 1/4H (53 x 58 x 97 cm)



Drop-Front Drawer





Heritage Manor

Hardwood Solids and Cherry Veneers

387-10-458 Writing Desk

Drop-lid top; four utility drawers; open area in center with three sections; assembly required. Levelers
Kneehole space:
48 13/16 x 15 x 28H (124 x 38 x 71 cm)
56W x 19D x 37H (142 x 48 x 94 cm)



Writing Desk with Top Folded Down

102 hookerfurniture.com

North Hampton

Hardwood Solids with Maple Veneers; Resin; Textured Black Finish; Handpainted

779-10-458 Writing Desk

Leather top; drop-front keyboard drawer; two utility drawers, one writing insert. Ships KD. Keyboard area: $21 \frac{9}{16}W \times 18 \frac{1}{4}D \times 25\frac{16}{16}H (55 \times 46 \times 6 \text{ cm})$

Knee space: Low end of curve: 22 1/2H (57 cm); High end of curve: 23 7/8H (61 cm)

60W x 30D x 31H (152 x 76 x 79 cm)



Top View

Harbour Pointe

Hardwood Solids, Knotty Cathedral Oak Veneers

5041-10457 Writing Desk Hutch

Bungalow Finish Two drawers; five pigeon holes $48\ 3/4W \times 12D \times 5\ 3/4H\ (124\times 30\times 15\ cm)$

5041-10458 Writing Desk

Bungalow Finish
Center drawer with drop-front for
keyboard use; two utility drawers
Keyboard space: 18 1/8W x 16D x 2 5/8H
(46 x 41 x 7 cm)
Knee space: 42 1/8W x 24 1/2H
(107 x 62 cm)
50W x 25D x 30H (127 x 64 x 76 cm)

5041-75310 Ladderback Side Chair

Bungalow Finish 20 3/4W x 18 1/2D x 40H (53 x 37 x 102 cm)



Harbour Pointe

Hardwood Solids, Knotty Cathedral Oak Veneers; Coveside Finish

5042-10457 Writing Desk Hutch

Coveside Finish Two drawers; five pigeon holes $48\ 3/4W \times 12D \times 5\ 3/4H\ (124\times30\times15\ cm)$

5042-10458 Writing Desk

Coveside Finish
Center drawer with drop-front for
keyboard use; two utility drawers
Keyboard space: 18 1/8W x 16D x 2 5/8H
(46 x 41 x 7 cm)
Knee space: 42 1/8W x 24 1/2H
(107 x 62 cm)

5042-75500 Woven Host Chair

50W x 25D x 30H (127 x 64 x 76 cm)

 $\label{eq:coveride} Coveside \ Finish \\ Water \ Hyacinth \ Weave \\ 23\ 5/8W \times 19D \times 40H \ (60\times48\times102\ cm)$





Hardwood Solids with Cherry Veneers; Molded Component Parts; Faux Leather; Rich Dark Finish

434-10-466 Lateral File

Two locking file drawers that take letter or legal files; anti-tilt mechanism, levelers. 38 1/4W x 20 1/4D x 31 1/2H (97 x 51 x 80 cm)

434-10-158 Ball & Claw Desk

Center drawer with drop-front for use with keyboard; one file drawer that takes letter or legal files; two utility drawers 22 1/2W x 25 1/4D x 42 1/4H with mousepad drop-in; faux leather inserts on top. 60 3/4W x 30 1/2D x 30 1/4H (154 x 77 x 77 cm)

434-30-310 Ball & Claw Side Chair

Hardwood Solids (57 x 64 x 107 cm)



Hardwood Solids with Cherry Veneers

436-10-158 Writing Desk

Center drawer with drop-front for use with a keyboard; one file drawer that takes letter or legal files; two utility drawers. 60W x 30D x 30H (152 x 76 x 76 cm)

drafting table

Whether you are designing house plans, catching up with work from the office or creating your latest masterpiece, the Menlo Park drafting table is your best friend in the effort. The drafting table can be adjusted to tilt or lay flat, and the stool's height can be adjusted from 24 to 30 inches high.



Menlo Park

Hardwood Solids and Knotty Oak Veneers

1027-11448 Drafting Table

Adjustable tilt top 52W x 34D x 38 1/4H (132 x 86 x 97 cm)

1027-11455 Stool

Adjustable height from 24H to 30H (61 to 76 cm) 19W x 19D x 24H to 30H (48 x 48 x 61 to 76 cm)



Drafting Table Top Down

desk chairs

Our leather executive swivel tilt chairs on castors offer matchless comfort and ergonomically pleasing seating for your home office.



EC204 Executive Swivel Tilt Chair
Leather color: Bellagio Keats
Finish color: Standard
26W x 25D x 37H to 40H (66 x 64 x 94 to 102 cm)
Inside dimensions: 18W x 17 1/2D (46 x 44 cm)
Seat height: 19H to 22H (48 x 56 cm)
Arm height: 26H to 29H (66 x 74 cm)



EC205 Executive Swivel Tilt Chair
Leather color: Prima Classe: Black
Finish color: Standard
26W x 25D x 37H to 40H (66 x 64 x 94 to 102 cm)
Inside dimensions: 18W x 17 1/2D (46 x 44 cm)
Seat height: 19H to 22H (48 x 56 cm)
Arm height: 26H to 29H (66 x 74 cm)



EC214 Executive Swivel Tilt Chair
Leather color: Appomatox: Campaign Chair Brown
Finish color: Standard
28 1/2W x 31 1/2D x 44 3/4H to 47 3/4H
(72 x 80 x 114 to 121 cm)
Inside dimensions: 17 1/4W x 19 1/2D (44 x 50 cm)
Seat height: 19 3/4H to 22 3/4H (50 to 58 cm)
Arm height: 26 3/4H to 29 3/4H (68 to 76 cm)



EC245 Executive Swivel Tilt Chair
Leather color: James River Edgewood
Finish color: Old World
28W x 34D x 44H to 47H
(71 x 86 x 112 to 119 cm)
Inside dimensions: 20W x 20D (51 x 51 cm)
Seat height: 19 3/4H to 22 3/4H (50 to 58 cm)
Arm height: 25 1/4H to 28 1/4H (64 to 72 cm)



EC271 Executive Swivel Tilt Chair
Leather color: Derby Randwick
Finish color: Old World
23W x 29D x 41 1/4H to 44 1/4H
(58 x 74 x 105 to 112 cm)
Inside dimensions: 19 1/2W x 19 1/4D (50 x 49 cm)
Seat height: 18H to 21H (46 to 53 cm)
Arm height: 25H to 28H (64 to 71 cm)



EC277 Executive Swivel Tilt Chair
Leather color: Derby Fairplex
Finish color: Old World
29 1/2W x 34 1/2D x 42H to 44H
(75 x 88 x 107 to 112 cm)
Inside dimensions: 25W x 19 3/4D (64 x 50 cm)
Seat height: 20 3/4H to 22 3/4H (53 to 58 cm)
Arm height: 28 1/4H to 30 1/4H (72 to 77 cm)



EC215 Executive Swivel Tilt Chair
Leather color: Santana Castagna
Finish color: Standard
27 3/4W x 29D x 44 3/4H to 47 3/4H
(70 x 74 x 114 to 121 cm)
Inside dimensions: 18 1/2W x 19D (47 x 48 cm)
Seat height: 18 3/4H to 21 3/4H (48 to 55 cm)
Arm height: 26 3/4H to 29 3/4H (68 x 76 cm)



EC216 Executive Swivel Tilt Chair
Leather color: Empire Byzantine
Finish color: Standard
28 3/4W x 30D x 45 3/4H to 48 3/4H
(73 x 76 x 116 to 124 cm)
Inside dimensions: 18 1/4W x 18 3/4D (46 x 48 cm)
Seat height: 22 1/4H to 25 1/4H (57 x 64 cm)
Arm height: 27H to 30H (67 to 76 cm)



EC236-069 Executive Swivel Tilt Chair Leather color: Empire Egyptian Finish color: Old World 25W x 30 1/2D x 43H to 46H (64 x 77 x 109 to 117 cm) Inside dimensions: 20W x 19 1/4D (51 x 49 cm) Seat height: 19 3/4H to 22 3/4H (50 x 58 cm) Arm height: 27 1/2H to 30 1/2H (70 x 77 cm)



EC278 Executive Swivel Tilt Chair
Leather color: James River Edgewood
Finish color: Old World
27 1/2W x 32 3/4D x 43H to 46H
(70 x 83 x 109 to 117 cm)
Inside dimensions: 17 1/2W x 21D (44 x 53 cm)
Seat height: 22 3/4H to 25 3/4H (58 to 65 cm)
Arm height: 27H to 30H (69 to 76 cm)



EC288 Executive Swivel Tilt Chair
Leather color: Twin Oaks Plantation
Finish color: Waverly Place
29W x 33 1/4D x 43H to 46H
(74 x 84 x 109 to 117 cm)
Inside dimensions: 18 1/2W x 18 1/2D (47 x 53 cm)
Seat height: 20 1/2H to 23 1/2H (52 to 60 cm)
Arm height: 26 1/2H to 29 1/2H (67 to 75 cm)



EC289 Tilt Swivel Chair
Leather color: Reddish-Brown Leather
26W x 25D x 37H to 40H (66 x 64 x 94 to 102 cm)
Inside dimensions: 18W x 17 1/2D (46 x 44 cm)
Seat height: 19H to 22H (48 to 56 cm)
Also available as EC290 with black leather

106 hookerfurniture.com



EC292 Executive Swivel Tilt Chair Leather color: Derby Prairie Meadow Finish color: Old World 27 1/4W x 31 1/4D x 39 1/2H to 42 1/2H (69 x 79 x 100 to 108 cm) Inside dimensions: 19 1/4W x 21 1/4D (49 x 54 cm) Inside dimensions: 18W x 20 1/2D (46 x 52 cm) Seat height: 19H to 22H (48 to 56 cm) Arm height: 27H to 30H (69 to 76 cm) EC292SC Side Chair also available



EC293 Executive Swivel Tilt Chair Leather color: James River Z-Dam Finish color: Old World 28W x 37D x 47 1/2H to 50 1/2H (71 x 94 x 121 to 128 cm) Seat height: 21 1/2H to 24 1/2H (54 to 62 cm) Arm height: 27H to 30H (69 to 76 cm)



EC300 Executive Swivel Tilt Chair Leather color: Constitution Justice/Embark Finish color: Old World 28W x 32 1/2D x 40 1/2H to 43 1/2H (71 x 83 x 103 to 110 cm) Inside dimensions: $18 \frac{1}{2}W \times 20 \frac{1}{4}D (47 \text{ to } 51 \text{ cm})$ Seat height: 19H to 22H (48 to 56 cm) Arm height: 25 1/2H to 28 1/2H (65 to 72 cm)



EC362-201 Executive Swivel Tilt Chair Leather color: 201 – Sedona Grand Piano Finish color: 374 Myrtle Burl 33 1/2W x 35D x 47H to 49H (85 x 89 x 119 to 124 cm) Inside dimensions: 19W x 20D (48 x 51 cm) Seat height: 21 1/2H to 23 1/2H (55 to 60 cm) Arm height: 28H to 30H (71 to 76 cm)



EC364-088 Executive Swivel Tilt Chair Leather color: 088 - Old Saddle Cocoa Finish color: Old World 28 1/2W x 32D x 41H to 43H (72 x 81 x 104 to 109 cm) Inside dimensions: 21W x 20D (53 x 51 cm) Seat height: 19H to 21H (48 to 53 cm) Arm height: 26H to 28H (66 to 71 cm)



EC373-089 Executive Tilt Chair Leather color: 089 - Sicilian Cipriani Finish color: Old World 23W x 31 1/2D x 43H to 45H (58 x 80 x 109 to 114 cm) Inside dimensions: 23W x 19D (58 x 48 cm) Seat height: 19H to 21H (48 to 53 cm)



EC304 Executive Swivel Tilt Chair Leather color: Brindisi Dionisi Finish color: Old World 23 3/4W x 33D x 42 1/2H to 45 1/2H (60 x 84 x 108 to 116 cm) Seat height: 19H to 22H (48 to 56 cm) Arm height: 28 1/4H to 31 1/4H (72 to 79 cm)



EC325 Executive Swivel Tilt Chair Leather color: James River Manchester Finish color: Standard 26 1/2W x 31 1/2D x 40H to 42H (67 x 80 x 102 to 107 cm) Inside dimensions: 19 1/2W x 20 1/2D (50 x 52 cm) Inside dimensions: 19 1/2W x 20 1/2D (50 x 52 cm) Seat height: 19H to 21H (48 to 53 cm) Arm height: 25H to 27H (64 to 69 cm)



EC360-087 Executive Swivel Tilt Chair Leather color: Sedona Junipine (wipe off) Finish color: 374 Myrtle Burl 25 1/2W x 31 1/2D x 43H to 45H (65 x 80 x 109 to 114 cm) Inside dimensions: 17 1/2W x 21D (44 x 53 cm) Seat height: 20H to 22H (51 to 56 cm) Arm height: 27H to 29H (69 to 74 cm)



EC365-099 Executive Swivel Tilt Chair Leather color: 099 - Soraya Black Finish color: Plantation 27W x 32 1/2D x 42H to 44H (69 x 83 x 107 to 112 cm) Inside dimensions: 19W x 20D (48 x 51 cm) Seat height: 21H to 23H (53 to 58 cm) Arm height: 27H to 29H (69 to 74 cm)



EC374-081 Executive Swivel Tilt Chair Leather color: Surreal Leiris Finish color: Old World 26 1/2W x 34D x 41H to 43H (67 x 86 x 104 to 109 cm) Inside dimensions: 21W x 19D (53 x 48 cm) Seat height: 21H to 23H (53 to 58 cm) Arm height: 26H to 28H (66 to 71 cm) Also available with 099 Surreal Aragon leather



EC376-069 Executive Swivel Tilt Chair Leather color: 069 - Cardiff Coryton (Burgundy) Finish color: Old World 25W x 31 1/2D x 38H to 40H (64 x 80 x 97 to 102 cm) Inside dimensions: $19W \times 19 \times 1/2D$ (48 x 50 cm) Seat height: 18 1/2H to 20 1/2H (47 to 52 cm) Arm height: 19H to 21H (48 x 53 cm)

hookerfurniture.com hookerfurniture.com 109



EC378-089 Executive Swivel Tilt Chair Leather color: 089 - Old Saddle Fudge with Croc Accents Finish color: Old World 24 1/2W x 29 1/2D x 43H to 45H (62 x 75 x 109 to 114 cm) Inside dimensions: 18 1/2W x 20D (47 x 51 cm) Seat height: 19 1/2H to 21 1/2H (50 to 55 cm) Arm height: 26H to 28H (66 to 71 cm)



EC379-081 Executive Swivel Tilt Chair
Leather color: 081 - Surreal Simone
Finish color: Dark Walnut
25 1/2W x 31D x 38H to 40H
(65 x 79 x 97 to 102 cm)
Inside dimensions: 24 1/2W x 18 1/2 (62 x 47 cm)
Seat height: 19H to 21H (48 to 53 cm)
Also available with 083 Surreal Jarry and 096 Al
Fresco Baca leathers



EC382-087 Executive Swivel Tilt Chair Leather color: 087 - Kerala Periyar Finish color: Dark Walnut $24 \frac{1}{2}W \times 29 \frac{1}{2}D \times 43H$ to 45H (61 x 75 x 109 to 114 cm) Inside dimensions: 18 $\frac{1}{2}W \times 20H$ (47 x 51 cm) Seat height: 22 $\frac{1}{2}H$ to $\frac{24 \frac{1}{2}H}{66 \times 71 \text{ cm}}$ Arm height: 26H to 28H (66 x 71 cm)



EC392-088 Executive Swivel Tilt Chair Leather color: 088 - Valencia Arroz Finish color: Dark Walnut 28W x 35D x 46H to 47H (71 x 89 x 117 to 119 cm) Inside dimensions: 19W x 20D (48 x 51 cm) Seat height: 20H to 21 3/4H (51 to 55 cm) Arm height: 27 1/2H to 29 1/4H (70 to 74 cm)



EC393-068 Executive Swivel Tilt Chair Leather color: 068 - Tiandi Dan Finish color: Dark Walnut 28 1/2W x 34 1/2D x 48H to 50 1/4H (72 x 88 x 122 to 128 cm) Inside dimensions: 19W x 19 1/2D (48 x 50 cm) Seat height: 21 1/4H to 23 1/2H (54 to 60 cm) Arm height: 26 3/4H to 29H (68 to 74 cm)



EC397-069 Executive Swivel Tilt Chair
Leather color: 069 - Omega Blackberry
Finish color: Dark Walnut
23W x 36 1/4D x 44 1/2H to 46 3/4H
(58 x 93 x 113 to 119 cm)
Inside dimensions: 19W x 19 1/2D (48 x 50 cm)
Seat height: 22 1/4H to 24 1/2H (57 to 62 cm)
Arm height: 26 3/4H to 29H (68 to 74 cm)
Also available in 088 Omega Driftwood leather



EC386-088 Executive Swivel Tilt Chair Leather color: 088 - Kona Bold Finish color: Dark Walnut 28W x 35D x 45 1/2H to 47 1/4H (71 x 89 x 116 to 120 cm) Inside dimensions: 18 1/2W x 19 1/2D (47 x 50 cm) Seat height: 21 1/2H to 24H (55 to 61 cm) Arm height: 26 1/2H to 28 1/4H (67 to 72 cm)



EC387-099 Executive Swivel Tilt Chair Leather color: 099 - Carillon Tune Finish color: Dark Walnut 25W x 37D x 43 1/2H to 45H (64 x 94 x 110 to 114 cm) Inside dimensions: 19W x 21D (48 x 53 cm) Seat height: 22H to 23 3/4H (56 to 60 cm) Arm height: 27H to 28 3/4H (69 to 73 cm)



EC389-085 Executive Swivel Tilt Chair Leather color: 085 - Halona Native Finish color: Dark Walnut 27W x 33D x 43 1/2H to 45H (69 x 84 x 110 to 114 cm) Inside dimensions: 19W x 19 1/2D (48 x 50 cm) Seat height: 21 1/2H to 23 1/4H (55 to 59 cm) Arm height: 26 1/2H to 28 1/4H (67 to 72 cm)



EC401-080 Executive Swivel Tilt Chair
Fabric color: 080 - Chateau Linen
Finish color: Dark Walnut
25 1/2W x 31 1/2D x 40H to 42H
(65 x 80 x 102 to 107 cm)
Inside dimensions: 24W x 19 1/2D (61 x 50 cm)
Seat height: 19H to 21H (48 to 53 cm)



EC403-095 Executive Swivel Tilt Chair
Leather color: 095 - Sarzana Castle
Finish color: Dark Walnut
25 1/2W x 28 1/2D x 35H to 37H
(65 x 72 x 89 to 94 cm)
Inside dimensions: 19 1/2W x 19D (50 x 48 cm)
Seat height: 19H to 21H (48 to 53 cm)
Arm height: 20H to 22H (51 to 56 cm)
Also available in 080 Chateau Linen fabric and
085 Sarzana Fortress leather

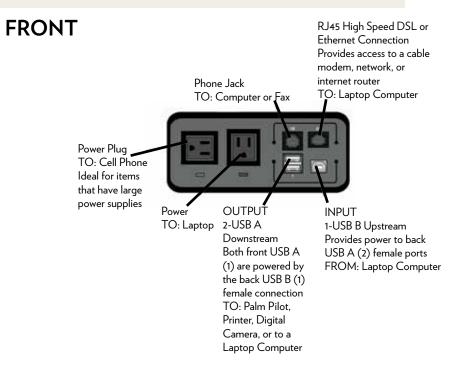


EC404-088 Executive Swivel Tilt Chair Leather color: 088 - Inscription Mural Finish color: Dark Walnut 27W x 31D x 38H to 40H (69 x 79 x 97 to 102 cm) Inside dimensions: 19W x 20D (48 x 51 cm) Seat height: 18H to 20H (46 to 51 cm) Arm height: 25H to 27H (64 to 69 cm)

110 hookerfurniture.com 111

Computer

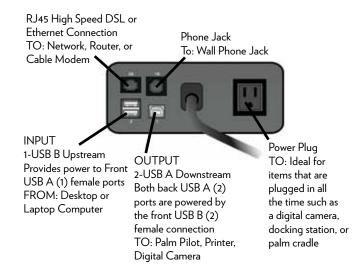
FC620 power bar Primarily used in desk and credenza tops



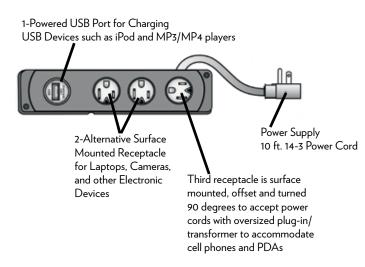
TYPE A Female USB port TYPE B Female USB Connection

OUTPUT RJ45 High Speed DSL or Ethernet Connection OUTPUT Provides access to a cable modem, network, or RJ11 Phone Jack internet router TO: Computer or Fax TO: Laptop Computer **FRONT** LED Light OUTPUT POWER (Constant) **INPUT** 1-USB B Upstream 2-USB A Green - Grounded To: Laptop The front USB (For computer equipment only) Orange - Power On Downstream The front USB Red - Protected port #2 powers the **BACK** (All lit when power port #1 located back USB port #2 button is pressed on the back of RJ45 High Speed DSL or Ethernet Connection & power cord is the unit (only one TO: Network, Router, or Cable Modem USB port may be properly grounded) used at a time) Circuit Breaker OUTPUT OUTPUT Lonstant Power Power Outlets RJ11 Phone Jack 2-USB A Downstream (with child safety locks) **INPUT** The front USB port #2 1-USB B is a direct connection Upstream USB port #2 located The back USB on the back of the unit. port powers the (only one USB port front USB port. may be used at a time) From: Desktop or Laptop

BACK



FC707 power bar Primarily used in hutches



hookerfurniture.com 11:

index

060-10-460 Desk. . . 5 239-10-148 Lea Credenza. . . 26. 27 239-10-183 Two Drawer File Cabinet. . . 27 239-10-248 Hutch . . 26. 27 239-10-353 Bookcase. . . 83 239-10-442 Writing Desk. . . 101 239-10-458 Writing Desk. . . 26 239-30-220 Tilt Swivel Chair ... 26, 27 239-30-310 Desk Chair. . . 26, 101 241-10-442 Writing Desk. . . 101 241-30-310 Side Chair. . . 101 258-10-464 Computer Credenza. . . 52, 53 258-10-467 Computer Credenza Hutch. . . 52. 53 258-10-563 Executive Desk. . . 52 258-30-310 Desk Chair. . . 36, 37, 38, 39 258-70-241 Pedestal. . . 36, 37 258-70-242 Desk Top. . . 36, 37 258-70-243 Bookcase Base. . . 36, 37 258-70-416 Lateral File ... 36, 37, 52 258-70-417 Open Hutch. . . 36, 37 258-70-424 Partner Desk. . . 36. 37 258-70-436 Wall Desk. . . 36, 37, 38, 39 258-70-437 Wall Desk Hutch. . . 36, 37, 38, 39 258-70-444 22" Wall Storage Cabinet. . . 38, 39 258-70-446 32" Wall Storage Cabinet. . . 39, 79 258-70-447 32" Wall Curio Cabinet. . . 38. 39 258-70-448 Wall Bookcase. . . 79 258-70-449 Corner Wall Mount. . . 38. 39 258-70-450 Wall End Unit. . . 36, 37, 38, 39, 79 258-70-454 54" Entertainment Cabinet Base. . . 39 258-70-554 Entertainment Cabinet Hutch. . . 39 281-10-211 Desk Top/End Panel. . . 40 281-10-212 Base. . . 40 281-10-309 Computer Cabinet. . . 87 281-10-401 Desk...7 281-10-410 Computer Desk. . . 40 281-10-411 Peninsula Desk. . . 40 281-10-412 Mobile File. . . 40 281-10-416 Lateral File. . . 40. 41 281-10-417 Open Hutch. . . 40, 41 281-10-419 Door Hutch 40 281-10-422 Tall Bookcase. . . 40 281-10-434 Computer Desk. . . 41 281-10-435 Computer Desk Hutch. . . 41 281-10-451 Left Bookcase. . . 41 281-10-452 Right Bookcase. . . 41 281-10-453 Executive "L" with Right Return. . . 63 281-10-458 Lea Desk. . . 98 281-10-464 Credenza. . . 62, 63 281-10-466 Lateral File. . . 62, 63 281-10-467 Hutch. . . 62, 63 281-10-468 Left Pedestal Desk. . . 63 281-10-473 Right Pedestal Desk. . . 63 281-10-541 Left Bookcase. . . 83 281-10-542 Right Bookcase. . . 83 281-10-545 Open Bookcase. . . 83 281-10-562 Executive Desk. . . 62 281-10-563 Executive Desk. . . 62 114 hookerfurniture.com

281-30-220 Desk Chair. . . 7, 62, 63 281-30-275 Tilt Swivel Chair. . . 40, 41, 98 299-10-301 Kneehole Desk. . . 5 370-10-265 Bookcase Base. . . 82 370-10-267 Bookcase Hutch. . . 82 370-10-363 Executive Desk. . . 64 370-10-446 Bunching Bookcase (w/doors)...82 370-10-459 Writing Desk. . . 65 370-10-464 Computer Credenza. . . 64, 65 370-10-466 Lateral File. . . 65 370-10-467 Computer Credenza Hutch. . . 64 370-10-563 Executive Desk. . . 65 370-30-220 Tilt Swivel Chair. . . 64, 65 374-10-225 Double Bookcase, Ladder & Rail. . . 85 374-10-226 Double Bookcase. . . 85 374-10-241 Peninsula Desk Pedestal. . . 32, 33 374-10-242 Peninsula Desk Top. . . 32, 33 374-10-243 Open Base. . . 32, 33 374-10-256 Bookcase Ladder. . . 85 374-10-259 Double Bookcase Rail... 85 374-10-416 Lateral File. . . 33 374-10-417 Open Hutch. . . 32, 33, 34, 35 374-10-419 Door Hutch. . . 32, 33 374-10-424 Peninsula Desk Complete. . . 32, 33 374-10-434 Computer Credenza. . . 33 374-10-435 Computer Credenza Hutch. . . 33 374-10-436 Wall Desk. . . 32, 34, 35 374-10-444 Wall Storage Cabinet 22 inch. . . 34, 35 374-10-446 Door Bookcase 32"... 34, 35, 78 374-10-447 Glass Door Bookcase. . . 35, 78 374-10-448 Wall Bookcase 48 inch. . . 78 374-10-449 Corner Wall Mount. . . 34, 35 374-10-450 Wall End Unit. . . 32, 34, 35, 78 374-10-459 Writing Desk. . . 67 374-10-464 Computer Credenza. . . 66, 67 374-10-465 Double Bookcase Base. . . 85 374-10-466 Lateral File. . . 67 374-10-467 Computer Credenza Hutch. . . 66, 67 374-10-469 Double Bookcase Hutch. . . 85 374-10-562 Executive Desk. . . 66 374-30-220 Tilt Swivel Chair. . . 32, 33, 66, 67 374-55-482 Entertainment Console 62"...35 374-55-582 Entertainment Console Hutch. . . 35 387-10-458 Writing Desk. . . 102 388-10-364 Open Credenza. . . 46 388-10-367 Smart Hutch. . . 46 388-10-412 Mobile File. . . 46 388-10-420 Low Bookcase. . . 84 388-10-422 Tall Bookcase. . . 84 388-10-458 Executive Leg Desk. . . 46 388-10-484 Corner Unit. . . 46 388-30-221 Desk Chair. . . 46 434-10-158 Ball & Claw Desk. . . 104 434-10-466 Lateral File. . . 104

434-30-310 Ball & Claw Side Chair. . . 104

436-10-158 Writing Desk. . . 104

500-10-011 Writing Desk. . . 100

500-50-093 Secretary Base. . . 88

500-50-094 Secretary Hutch. . . 88 500-50-545 Secretary. . . 88 500-50-699 Jacobean Twist Leg Desk. . . 89 500-50-824 Secretary. . . 89 500-50-825 Secretary Hutch. . . 89 500-50-826 Secretary Base. . . 89 500-50-833 Handpainted Secretary. . . 88 636-10-364 Credenza/Printer Unit. . . 44, 45 636-10-367 Smart Hutch. . . 44, 45 636-10-458 Leg Desk. . . 44, 45 636-10-466 Lateral File. . . 44 636-10-484 Corner Unit. . . 44, 45 636-30-220 Desk Chair. . . 44, 45 637-10-364 Credenza/Printer Unit. . . 45 637-10-367 Smart Hutch. . . 45 637-10-458 Leg Desk. . . 45 637-10-462 Executive Desk. . . 50 637-10-464 Computer Credenza. . . 50, 51 637-10-466 Lateral File. . . 44 637-10-467 Hutch... 50, 51 637-10-484 Corner Unit. . . 45 637-30-220 Desk Chair. . . 45, 50, 51 638-10002 Bondurant Desk . . . 93 638-10003 Bondurant Lateral File . . . 93 638-10005 Architectural Writing Desk . . . 91 638-10006 Fluted Kidney Desk . . . 90 638-10009 Cane Writing Desk . . . 92 638-50003 Bennett Writing Desk . . . 90 638-50004 Sofia Writing Desk . . . 91 638-50053 Palladium Writing Desk . . . 91 638-50059 Alexis Writing Desk. . . 92 659-10-365 Corner Desk...23 659-10-416 Lateral File (bunching). . . 23 659-10-446 Bunching Bookcase... 84 659-30-220 Tilt Swivel Chair. . . 23 698-10-265 Bookcase Base. . . 80 698-10-267 Bookcase Hutch. . . 80 698-10-459 Writing Desk. . . 69 698-10-463 Executive Desk. . . 68, 69 698-10-464 Credenza. . . 68, 69 698-10-466 Lateral File. . . 68. 69 698-10-467 Credenza Hutch. . . 68, 69 698-30-220 Swivel Desk Chair. . . 68. 69 779-10-148 Desk. . . 11 779-10-248 Hutch. . . 11 779-10-445 Single Bookcase. . . 86 779-10-458 Writing Desk. . . 102 779-10-464 Credenza. . . 60, 61 779-10-466 Lateral File. . . 60, 61 779-10-467 Hutch. . . 60, 61 779-10-563 Executive Desk. . . 60 779-30-220 Chair. . . 60. 61 864-10-445 Bookcase. . .86 864-10-459 Leg Desk. . . 71 864-10-460 Desk. . . 7 864-10-464 Credenza. . . 70, 71 864-10-466 Lateral File. . . 71

864-10-467 Hutch...70

864-10-562 Executive Desk - Parquet. . . 70, 71 864-10-563 Executive Desk - Leather. . . 70, 71 864-30-220 Desk Chair 70, 71 864-75-410 Double X Back Side Chair...7 988-10-148 Desk. . . 10 988-10-248 Hutch. . . 10 988-30-310 Desk Chair. . . 10 1027-11448 Drafting Table. . . 105 1027-11455 Stool. . . 105 1030-11209 Writing Desk Base. . . 16 1030-11210 Glass Writing Desk Top. . . 16 1030-11353 Bunching Bookcase. . . 17, 76 1030-11412 Mobile File. . . 17 1030-11457 Writing Desk Complete. . . 16 1030-52008 Chair. . . 17 1030-52009 Ottoman. . . 17 1030-76510 Upholstered Back Side Chair. . . 16 1037-11303 Utility Desk Top. . . 18, 19 1037-11304 Utility Bookcase Pedestal. . . 18, 19, 77 1037-11305 Utility Drawer Pedestal. . . 18, 19 1037-11306 Utility Desk Complete. . . 19 1037-11307 Utility Desk Complete. . . 18 1037-11308 Utility Desk Complete. . . 19 1037-11364 Computer Credenza. . . 42, 43 1037-11367 Smart Hutch. . . 42, 43 1037-11412 Mobile File. . . 42. 43 1037-11458 Leg Desk. . . 42, 43 1037-11484 Corner Unit. . . 42, 43 1037-31220 Tilt Swivel Chair. . . 42, 43 1037-31222 Counter Height Chair. . . 19 1037-31455 Adjustable Height Stool. . . 18 1037-71201 Lea Desk . . . 20, 21, 98 1037-71202 Barrister Door Hutch . . . 20, 21 1037-71207 Drawer Unit L/R . . . 20, 21 1037-71210 Open Pier Hutch . . . 20, 21 1037-71230 6 Piece Home Office Wall . . . 20. 21 1125-11148 Leg Credenza. . . 24, 25 1125-11248 Leg Credenz Hutch. . . 24, 25 1125-11458 Leg Desk. . . 24 1125-31220 Tilt Swivel Chair. . . 24, 25 3002-10458 Writing Desk - Dune/Beach. . . 99 3005-10458 Writing Desk - Ebony/Drift...99 3005-10527 Bookcase (stand alone). . . 81 3005-10528 Add on Bookcase. . . 81 3005-75410 Mirage Side Chair. . . 99 5029-10265 Bookcase Base. . . 80 5029-10267 Bookcase Hutch... 80 5029-10458 Writing Desk. . . 59 5029-10460 Desk . . . 9 5029-10464 Computer Credenza. . . 58, 59 5029-10466 Lateral File. . . 59 5029-10467 Computer Credenza Hutch. . . 58. 59 5029-10563 Executive Desk. . . 58 5029-30220 Tilt Swivel Chair. . . 58. 59 5031-10460 Writing Desk . . . 97 5035-10571 Writing Desk . . . 97 5035-30220 Tilt Swivel Chair . . . 97 5038-10265 Bookcase Base . . . 74

5038-10267 Bookcase Hutch. . . 74 5038-10446 Bunching Bookcase. . . 74 5038-10460 Writing Desk. . . 55 5038-10464 Computer Credenza. . . 54, 55 5038-10466 Lateral File. . . 55 5038-10467 Computer Credenza Hutch. . . 54, 55 5038-10563 Executive Desk. . . 54 5038-30220 Tilt Swivel Chair. . . 55 5041-10457 Writing Desk Hutch . . . 103 5041-10458 Writing Desk . . . 103 5041-75310 Side Chair . . . 103 5042-10457 Writing Desk Hutch . . . 103 5042-10458 Writing Desk . . . 103 5042-75500 Woven Host Chair . . . 103 5058-10001 Writing Desk. . . 96 5058-75410 Twill Side Chair. . . 96 5060-10002 Oval Writing Desk. . . 96 5060-75410 Cane Side Chair. . . 96 5065-10458 Writing Desk. . . 31, 95 5065-10470 Open Bookcase. . . 28, 29, 75 5065-10472 Wall Desk. . . 28, 29, 30, 31 5065-10474 Wall Desk Hutch. . . 28, 29, 30, 31 5065-10475 Barrister Bookcase. . . 29. 30. 31. 75 5065-10477 Door Bookcase. . . 28, 29, 75 5065-30220 Tilt Swivel Chair. . . 28, 29, 30, 31, 95 5066-10413 Utility File. . . 15 5066-10443 Étagère. . . 14, 15 5066-10458 Writing Desk. . . 14 5067-10458 Writing Desk. . . 94 5067-10460 Knee-hole Desk. . . 94 5068-10425 Computer Credenza. . . 3 5068-10426 Computer Desk Hutch. . . 3 5070-10225 Bookcase with Ladder & Rail. . . 72, 73 5070-10226 Double Bookcase. . . 72. 73 5070-10256 Bookcase Ladder. . . 72. 73 5070-10259 Double Bookcase Rail. . . 72. 73 5070-10445 Bookcase. . . 73 5070-10459 Writing Desk. . . 57 5070-10464 Computer Credenza. . . 56, 57 5070-10465 Double Bookcase Base. . . 72, 73 5070-10466 Lateral File. . . 57 5070-10467 Computer Credenza. . . 56. 57 5070-10469 Double Bookcase Hutch. . . 72. 73 5070-10563 Executive Desk. . . 56 5070-30220 Tilt Swivel Chair. . . 56. 57 5078-10450 Corner Unit. . . 22 5078-10464 Computer Credenza. . . 22 5078-10467 Computer Credenza Hutch. . . 22 5082-10301 Knee-hole Desk. . . 6 5083-10302 Knee-hole Desk. . . 4 5084-10460 Knee-hole Desk...8 5085-10413 Utility File. . . 12. 13 5085-10442 Leg Desk. . . 13 5085-10458 Leg Desk. . . 12 5086-10442 Leg Desk. . . 95 9003-10364 Computer Credenza . . . 47 9003-10367 Smart Hutch . . . 47 9003-10445 Bunching Bookcase. . . 77

9003-10458 Leg Desk . . . 47 9003-10464 Computer Credenza. . . 48, 49 9003-10466 Lateral File. . . 49 9003-10467 Hutch. . . 48. 49 9003-10484 Corner Unit . . . 47 9003-10563 Executive Desk. . . 48. 49 9003-30221 Tilt Swivel Chair. . . 47, 48, 49 FC204 Executive Swivel Tilt Chair. 106 EC205 Executive Swivel Tilt Chair. . . 106 EC214 Executive Swivel Tilt Chair. . . 106 EC215 Executive Swivel Tilt Chair. . . 106 EC216 Executive Swivel Tilt Chair. . . 106 EC236-069 Executive Swivel Tilt Chair. . . 106 EC245 Executive Swivel Tilt Chair. . . 107 EC271 Executive Swivel Tilt Chair. . . 107 EC277 Executive Swivel Tilt Chair. . . 107 EC278 Executive Swivel Tilt Chair. . . 107 EC288 Executive Swivel Tilt Chair. . . 107 FC289 Tilt Swivel Chair 107 EC292 Executive Swivel Tilt Chair. . . 108 EC293 Executive Swivel Tilt Chair. . . 108 EC300 Executive Swivel Tilt Chair. . . 108 EC304 Executive Swivel Tilt Chair... 108 EC325 Tilt Swivel Chair. . . 53. 108 EC360-087 Executive Swivel Tilt Chair. . . 108 EC362-201 Executive Swivel Tilt Chair. . . 109 EC364-088 Executive Swivel Tilt Chair. . . 109 EC365-099 Executive Swivel Tilt Chair. . . 109 EC373-089 Executive Swivel Tilt Chair. . . 8. 109 FC374-081 Executive Swivel Tilt Chair 109 EC376-069 Executive Swivel Tilt Chair. . . 109 EC378-089 Executive Swivel Tilt Chair. . . 110 EC379-081 Executive Swivel Tilt Chair. . . 110 EC382-087 Executive Swivel Tilt Chair. . . 110 EC386-088 Executive Swivel Tilt Chair. . . 110 EC387-099 Executive Swivel Tilt Chair. . . 14. 110 EC389-085 Executive Swivel Tilt Chair. . . 110 EC392-088 Executive Swivel Tilt Chair. . . 111 EC393-068 Executive Swivel Tilt Chair. . . 111 EC397-069 Executive Swivel Tilt Chair. . . 111 FC401-080 Executive Swivel Tilt Chair 4, 111

Many of our furniture items are constructed of hardwood solids and veneers over durable wood products such as medium density fiberboard (MDF) and particle board. MDF and particle board are used in quality furniture for areas that need to be stable, such as large surfaces. These durable wood products do not expand and contract with heat and cold and do not absorb moisture as much as solid wood, which results in stronger and longer-lasting furniture.

EC403-095 Executive Swivel Tilt Chair. . . 111

FC404-088 Executive Swivel Tilt Chair 111



OUR MISSION

At Hooker Furniture, our mission is to enrich the lives of the people we touch through innovative home furnishings of exceptional value.

For other great

furniture selections and a

wealth of useful information,

visit our website at

www.hookerfurniture.com

ABOUT US

At Hooker Furniture, our mission is to enrich the lives of the people we touch through innovative home furnishings of exceptional value.

The core values we stand for as a company are:

Integrity Listening
Caring Innovation
Service Responsibility

Honesty

Citizenship

From our beginning in 1924 in Martinsville, Virginia, founder J. Clyde Hooker Sr. set a tone of doing business with a personal and caring touch while displaying integrity in the company's relationships with employees, customers, sales representatives and suppliers. Two generations later, we've kept that "small town, small company" style while growing to become one of the premier furniture companies in the world.

For many years, Hooker Furniture has specialized in lifestyle-driven furnishings such as entertainment centers, home theater units, home office furniture, accents, casual dining and bedroom. The company is known for its leadership in offering the highest quality furniture at the medium-to-upper-medium price levels.

When purchasing Hooker Furniture products, you can have peace of mind that you're choosing furnishings of enduring quality. We're committed to assuring superior quality through selection of materials and lumber, product design and engineering and by standing behind our products through customer service.

On behalf of future generations,
Hooker Furniture commits to be a
good steward of the environment
through sustainable
business practices that help preserve
the earth's beauty and resources.

OUR ENVIRONMENTAL STEWARDSHIP

Hooker Furniture strives to make the world a better place to live through leadership in all of our business practices, including our commitment to environmental stewardship.

Our specific environmental practices include:

- The reduction of air and greenhouse gas emissions
- Utilizing alternative fuels for a cleaner environment
- Conservation of natural resources including energy and water
- Recycling and using recycled materials
- The responsible harvesting of lumber
- Leadership in community service and education to enable our communities to learn and work toward a cleaner and healthier place to live.

All eight of Hooker Furniture's U.S. facilities have been certified by the American Home Furnishings Alliance (AHFA) with EFEC registration. EFEC- "Enhancing Furniture's Environmental Culture" – is a voluntary environmental management and best practices program created by AHFA for the furniture industry. Hooker's EFEC-registered facilities include the corporate office, central distribution center, secondary distribution center and customer support center in Martinsville, Va.; two manufacturing plants, and the offices of Hickory, N.C.-based Bradington-Young and one manufacturing plant/ office for Bedford, Va.-based Sam Moore. The AHFA also recognized our company with an Environmental Excellence Award for demonstrating excellence in managing corporate environmental programs.



To learn more about

Hooker Furniture's corporate
commitment to environmental
stewardship, visit

www.hookerfurniture.com/green

hookerfurniture.com



Male yourself at home in our online community. Connect with us to learn about decorating ideas, design trends, contests, sales, news and behind the scenes company happenings. We want to help you enjoy your home more.

- facebook.com/HookerFurniture
- "Experience Your Home" blog blog.hookerfurniture.com
- twitter.com/hfcollections
- pinterest.com/hookerfurn

We strive to provide an accurate representation of our finishes but due to changes in lighting and printing limitations, some color variation is possible. To determine the exact color of a finish, we suggest you visit a Hooker Furniture Retailer to see the actual product.



